# CHEMICAL HERITAGE FOUNDATION

# SAMUEL NATELSON

Transcript of an Interview Conducted by

James G. Traynham and Myron M. Warshaw

at

Knoxville, Tennessee

on

26 February 1998

(With Subsequent Additions and Corrections)

# **ACKNOWLEDGEMENT**

This oral history has been initiated by the Chemical Heritage Foundation on behalf of the American Association for Clinical Chemistry, Inc. This oral history documents the personal perspectives of a founding member of the American Association for Clinical Chemistry, Inc. and aims to record the human dimensions of the growth of clinical chemistry. This interview celebrates the occasion of the American Association for Clinical Chemistry, Inc.'s Fiftieth Anniversary in the scientific community.

This oral history is made possible through the generosity of the American Association for Clinical Chemistry, Inc.

# CHEMICAL HERITAGE FOUNDATION Oral History Program RELEASE FORM

Drs. I have	espect to my participation in a ta James Traynham and Myro	derstanding and agreement with Chemical Heritage Foundation pe-recorded interview conducted by  National Warshaw on 26 February 1998.  Chemical Heritage Foundation and returned it with my corrections
1.	The tapes, corrected transcript, will be maintained by Chemica general policies for research an	photographs, and memorabilia (collectively called the "Work") all Heritage Foundation and made available in accordance with ad other scholarly purposes.
2.	in the Work, including the liter	sfer to Chemical Heritage Foundation all right, title, and interest ary rights and the copyright, except that I shall retain the right to k in part or in full until my death.
3.	Foundation subject to the restri	d the tape(s) heard by scholars approved by Chemical Heritage ctions listed below. The scholar pledges not to quote from, cite, material except with the written permission of Chemical
4.	I wish to place the conditions that I have checked below upon the use of this interview. I understand that Chemical Heritage Foundation will enforce my wishes until the time of my death, when any restrictions will be removed.	
	a	No restrictions for access.  NOTE: Users citing this interview for purposes of publication are obliged under the terms of the Chemical Heritage Foundation Oral History Program to obtain permission from Chemical Heritage Foundation, Philadelphia, PA.
	b	My permission required to quote, cite, or reproduce.
	c	My permission required for access to the entire document and all tapes.
This co	nstitutes our entire and complete	(Signature) Camuel Natelson

Rev. 3/21/97

#### This interview has been designated as **Free Access**.

One may view, quote from, cite, or reproduce the oral history with the permission of CHF.

**Please note:** Users citing this interview for purposes of publication are obliged under the terms of the Chemical Heritage Foundation Oral History Program to credit CHF using the format below:

Samuel Natelson, interview by James G. Traynham and Myron M. Warshaw at Knoxville, Tennessee, 26 February 1998 (Philadelphia: Chemical Heritage Foundation, Oral History Transcript # 0166).



Chemical Heritage Foundation Oral History Program 315 Chestnut Street Philadelphia, Pennsylvania 19106



The Chemical Heritage Foundation (CHF) serves the community of the chemical and molecular sciences, and the wider public, by treasuring the past, educating the present, and inspiring the future. CHF maintains a world-class collection of materials that document the history and heritage of the chemical and molecular sciences, technologies, and industries; encourages research in CHF collections; and carries out a program of outreach and interpretation in order to advance an understanding of the role of the chemical and molecular sciences, technologies, and industries in shaping society.

# SAMUEL NATELSON

1909	Born in Brooklyn, New York, on 28 February
	Education
1928 1930 1931	B.S., chemistry, City College of New York Sc.M., chemistry, New York University Ph.D., chemistry, New York University
	Professional Experience
1928-1931	New York University Instructor
1931-1932	New York Testing Lab Research Chemist in-Charge
1933-1949	Jewish Hospital of Brooklyn Research Biochemist
1947-1949	Brooklyn College Graduate School Lecturer
1949-1957	Rockford Memorial Hospital Chair, Department of Biochemistry
1957-1965	Brooklyn College Graduate School Lecturer
1957-1958	St. Vincent's Hospital Chair, Department of Biochemistry
1958-1965	Roosevelt Hospital Chair, Department of Biochemistry
1962-1965	New York Polyclinical Medical School and Hospital Lecturer
1965-1979	Michael Reese Hospital Chair, Department of Biochemistry

1971-1979	Lecturer
1979-	College of Veterinary Medicine, University of Tennessee Adjunct Professor
	<u>Honors</u>
1961	Van Slyke Award in Clinical Chemistry
1965	Ames Award, American Association of Clinical Chemists
1971	Science Award, Illinois Clinical Lab Associates
1972	Chicago Clinical Chemistry Award

#### ABSTRACT

Samuel Natelson begins the interview with a discussion of his family background and childhood in Brooklyn, New York. He attended City College of New York and received his B.S. in chemistry in 1928. As a graduate student, Natelson attended New York University, receiving a Sc.M. in 1930 and his Ph.D. in 1931. After receiving his Ph.D., he began his career teaching at Girls Commercial High School. While maintaining his teaching position, Natelson joined the Jewish Hospital of Brooklyn in 1933. Working as a clinical chemist for Jewish Hospital, Natelson first conceived of the idea of a society by and for clinical chemists. Natelson worked to organize the nine charter members of the American Association of Clinical Chemists, which formally began in 1948. A pioneer in the field of clinical chemistry, Samuel Natelson has become a role model for the clinical chemist. Natelson developed the usage of microtechniques in clinical chemistry. During this period, he served as a consultant to the National Aeronautics and Space Administration in the 1960s helping analyze the effect of weightless atmospheres on astronauts' blood. Natelson spent his later career as chair of the biochemistry department at Michael Reese Hospital, and as a lecturer at the Illinois Institute of Technology. He then became an adjunct professor at the University of Tennessee's College of Veterinary Medicine. Natelson concludes his interview with thoughts on the future of clinical chemistry and reflections on his career and family.

#### **INTERVIEWERS**

James G. Traynham is a Professor of Chemistry at Louisiana State University, Baton Rouge. He holds a Ph.D. in organic chemistry from Northwestern University. He joined Louisiana State University in 1963 and served as chemistry department chairperson from 1968 to 1973. Dr. Traynham was chairman of the American Chemical Society's Division of the History of Chemistry in 1988 and is currently councilor of the Baton Rouge section of the American Chemical Society. He was a member of the American Chemical Society's Joint-Board Council on Chemistry and Public Affairs, as well as a member of the Society's Committees on Science, Chemical Education, and Organic Chemistry Nomenclature. He has written over ninety publications, including a book on organic nomenclature and a book on the history of organic chemistry.

Myron M. Warshaw is director of clinical chemistry in the department of pathology at Northwest Community Hospital in Arlington Heights, Illinois, a position he's held for the last twenty-five years. He graduated from the University of Connecticut with an A.B. in chemistry and mathematics, and received his Ph.D. from the University of California, Berkeley in 1965. He spent his early years as Assistant Professor of Chemistry and Assistant Dean of the graduate school of arts and sciences at New York University, Washington Square. He is the author of some thirty publications, primarily in the field of biophysical chemistry. Dr. Warshaw is active in the American Association of Clinical Chemists (AACC), and currently is president of the National Academy of Clinical Biochemistry.

#### TABLE OF CONTENTS

# 1 Early Years

Attending high school. Family background. Interest in chemistry. Starting college. Decision to attend graduate school.

# 4 Graduate Education and Early Career

Majoring in organic chemistry. Working with Professor Joseph B. Niederl. Patent on making rose oil. Teaching high school. Shift from career in industrial chemistry to clinical chemistry.

### 7 Career as Clinical Chemist

Starting at Jewish Hospital of Brooklyn. Working on cancer treatments. Going to Rockford Memorial Hospital.

#### 13 American Association of Clinical Chemists

Organizing clinical chemists. Decision to elect Harry Sobotka as first president. Organizational differences. Position as Head of Nominating Committee. Desire to advance the position of clinical chemists. Abolishment of fellow status. Role of pathologists.

#### 22 Later Career

Developing microtechniques. Working with NASA. Years at Rockford Memorial Hospital. Reflections on playing baseball. Need for role models in clinical chemistry. Working at St. Vincent's Hospital and Michael Reese Hospital.

#### Final Thoughts

Receiving adjunct professorship at College of Veterinary Medicine. Discussion on the future of clinical chemistry. Reflections on career and family.

- 39 Notes
- 40 Index
- 43 Appendix

INTERVIEWEE: Samuel Natelson

INTERVIEWER: James G. Traynham and Myron M. Warshaw

LOCATION: Knoxville, Tennessee

DATE: February 26, 1998

TRAYNHAM: From what I have read, I've learned that you were born on February 28, 1909, in Brooklyn. Can you tell me something about your early childhood and your family situation in Brooklyn?

NATELSON: Well, I was a consultant to the National Aeronautics and Space Administration. They had me investigated. They came to me and said to me, "You have two birthdays: February 27, 1909 and February 28, 1909." I said, "How did you get the first one?" They said, "We got it from your father's prayer book." He used to write in his prayer book the time and date that each child was born. He had me down for February 27. Well, it so happened that I must have been a difficult delivery. The nurse who reported my birth at the hospital put down February 28. That's how I happen to have two birthdays.

TRAYNHAM: Which one do you celebrate?

NATELSON: I usually put down February 28, because that's on my birth certificate. Now, I never found out that I had two birthdays until I was of marrying age.

TRAYNHAM: Did you attend public schools in Brooklyn?

NATELSON: Yes. I attended the public schools in Brooklyn.

TRAYNHAM: Where did you go to high school? Was this in Brooklyn?

NATELSON: In Brooklyn, at the Eastern District High School. It was a class A high school for gifted children. I had the highest I.Q. in the school.

TRAYNHAM: What was your father's business?

NATELSON: My father was, as he considered, in the only good business. He was a tailor. He would design clothes and get them out, and then baste them together. He would insult anybody by calling them a basting puller—someone who just pulled the basting. There's a famous anti-Semitic poem that was written by some anti-Semite. He said, "Rosenbaum—he was a fighter. But a sword he never drew. He said, 'The hell with fighting. It's no business for a Jew. Butcher, baker, clux operator. Those are jobs of great renown.' At the Battle of Manila, he was killing bedbugs on the pillow. Oh, what a fighter was Rosenbaum." Well, you can see the background of that.

TRAYNHAM: What was your father's name?

NATELSON: My father's name in English was Max, but in Hebrew it was Menach Mendel.

TRAYNHAM: What was your mother's name?

NATELSON: My mother's name was Bashahenna. She had no other name except her Hebrew name. Bessie Ann—Betty Ann, if you want to call it that.

TRAYNHAM: Was she employed outside the home?

NATELSON: No. She had ten children.

TRAYNHAM: I see. She had a busy day. [laughter] Well, when you graduated from high school, what did you do then? Did you go directly to college?

NATELSON: Well, at that time you had to have an eighty-five average to get into City College. I had the average, and I went to college. In order to get to college, I had to walk about a mile to the Lexington Avenue El. Do you remember the Lexington Avenue El? It left me out at City Hall. Then I'd walk across the area there and get to a subway, and take the "midnight express." That's what our nickname for it was. It was all Blacks. I had to be at 137th Street. You can see it took me a long time to get to school.

TRAYNHAM: Was this City College of New York that you went to, then?

NATELSON: Yes.

TRAYNHAM: Did you spend all of your undergraduate college years there?

NATELSON: All my undergraduate college, yes.

TRAYNHAM: Did you major in chemistry while you were at City College?

NATELSON: Well, I wasn't there long enough. I did it in about three and a half years. I majored in physics, mostly.

TRAYNHAM: How did you happen to become interested in science, coming out of the kind of background you had?

NATELSON: I got a fellowship at NYU through the head of the department. I was recommended by Professor Stevenson, who was a professor at City College in physical chemistry.

TRAYNHAM: You went on directly from college to graduate school at NYU, then.

NATELSON: Well, the graduate school was NYU. By the time I got through NYU, I had published five papers. All of them were blockbusters. I made a lot of people rich.

TRAYNHAM: Including yourself, I hope.

NATELSON: No, not myself. That's the trouble.

WARSHAW: Sam, when you were in high school, what drew your attention to chemistry and physics?

NATELSON: I was always interested in science. I would look up in the sky and say, in Hebrew, "Shine, shine little star. How I wonder what you are. Up above the world so bright,

like a diamond in the sky." Do you remember that poem?

In those days, there were street lighters who came around and lit the posts. The city was lighted by gas. If you looked up to the sky, the stars looked very close to you. I have felt an affinity for the stars.

TRAYNHAM: Well, when you were at NYU in graduate school, what led you to pick organic chemistry as your specialization?

NATELSON: Well, the professor I had in organic chemistry [Joseph B. Niederl] was about the best man they had on their faculty. I wanted to be like him, so I went into organic chemistry. My first papers I published were on how to make rose oil by condensing ethylene oxide with benzene (1). I didn't realize that I had a blockbuster. Everybody jumped at that. They were trying to find out some way to make rose oil, which is a phenyl ethyl alcohol. Then I converted it to styrene resins. I dehydrated it. That was another patent, which I messed up.

I used a patent attorney by the name of [George B.] Oujevolk, who was a very nice guy, but that's about all. He was not clever. He was very strict with me about what I wrote. As a result, his patents were weak and were easily broken. I did not get the benefits of any of my patents. I have about forty or fifty patents.

TRAYNHAM: When you graduated from NYU with your Ph.D., did you get a master's degree on the way?

NATELSON: I got a master's degree on the way, just as a matter of fact. They didn't give me a master's degree. They gave me an Sc.M., which stood for master of science. Then I went on. I was very stupid in my handling of these patents. You see I had a rat for a professor, [Joseph B. Niederl]. He was a low-down character.

TRAYNHAM: Would he have been the one whom you thought was the best one in the department?

NATELSON: Well, I didn't know who was the best one. I just knew that he was looking for students. I was a student, so he told me to go. He gave me a problem. I was to condense ethylene oxide. He told me to make rose oil, which I did. I didn't realize that I had made a very important contribution. These were simple things to me.

TRAYNHAM: When you graduated, you said you already had several publications.

NATELSON: I had about five publications.

TRAYNHAM: Five publications, yes. What was your first employment after getting your doctorate?

NATELSON: I went into teaching high school. I had the misfortune of having a brother who was a history teacher in high school. He told me that the salary was very good, the jobs were very easy, and a lot of people who had Ph.D.s went into high school teaching. I went into high school teaching and started teaching chemistry and general science.

TRAYNHAM: It must have been unusual in those days for a high school chemistry teacher to have a Ph.D.

NATELSON: I don't know if it was unusual. No, it was not so unusual. As a matter of fact, the objective of many Ph.D. candidates was to pass the exam and get into the high school system, because they paid so well compared to industry at that time.

TRAYNHAM: Oh, really? There is quite a difference now, though, in the pay.

NATELSON: Do you think there's a difference? I don't know about that. I think that the public school system generally pays a little better than, on an average, the college. College teachers are very much underpaid.

TRAYNHAM: Do you remember the name of the high school where you started teaching?

NATELSON: Girls Commercial High School. [laughter]

TRAYNHAM: Does that mean you had solely girls in your class?

NATELSON: Yes, all girls. They were very nice girls, too—very pretty. They averaged about fifteen years of age.

TRAYNHAM: How long did you teach in that high school?

NATELSON: How long did I teach in that high school? I don't remember. I'm trying to figure out when I left.

TRAYNHAM: When you left the high school, what was your employment then?

NATELSON: I stayed in the high school until I went to Jewish Hospital of Brooklyn.

For fifteen years I had, subsequently, several jobs as a clinical chemist. I tried to define clinical chemistry as an elevated science, but the clinical chemist wouldn't allow himself to be raised to the level of a Ph.D.

TRAYNHAM: You also started off with a very promising industrial career, I believe.

NATELSON: That's right.

TRAYNHAM: What caused you to shift your interest from industrial chemistry to clinical chemistry?

NATELSON: I was not getting any money from the so-called industrial chemistry. I was not earning a good salary. A teaching fellow got something like sixty-five dollars a month. A teacher in high school got about five thousand dollars a year. I was perfectly satisfied with my income from high school teaching. I married a high school teacher, so I was involved in high school teaching, you might say.

TRAYNHAM: Then you became interested in clinical chemistry.

NATELSON: Well, I think I invented the term "clinical chemistry." The reason I invented it was because the high school I taught at originally, the Girls Commercial, had an annex. The annex was a little building across the way from the Jewish Hospital of Brooklyn. I went across the way to the Jewish Hospital of Brooklyn, and I found a very receptive person there. I found a man by the name of Benjamin Kramer. Benjamin Kramer had a master's degree from, I think, Indiana University. He went on to Johns Hopkins and got his M.D. degree. He was the first clinical chemist I'd ever met who was really a clinical chemist.

Now, for example, [Harry H.] Sobotka got a degree in Switzerland, I believe. He got an

appointment in the Bronx at some hospital. He was paid very well. When I went to the Jewish Hospital of Brooklyn, the fellow who hired personnel, I told you, had a masters degree in chemistry. He hired a chemist from the Rockefeller Institute to do his analyses for him. The chemist from the Rockefeller Institute was Albert E. Sobel, whom I made famous, you might say, because I was pushing him all the time. Ninety-five percent of his contributions were contributions that I had made. I encouraged him to publish them. I left Albert E. Sobel to go to—I've forgotten exactly where.

TRAYNHAM: Was that when you moved to Rockford Memorial Hospital?

NATELSON: No. I went to Rockford Memorial Hospital by accident. See, I'm a very reasonable person, you might say. Too reasonable, in the sense that I've got to agree with people who don't know their left hand from their right. Every time I would get a consulting job with some industry, this guy Sobel would interpose himself because he had control of the laboratory. He had no degree at all. Under my influence, he started going to night school at Brooklyn Polytechnic Institute. I helped him with his master's thesis. He finally got a master's degree.

TRAYNHAM: He was in charge of the laboratory?

NATELSON: He was in charge of the laboratory. The person who really was in charge was Benjamin Kramer. He was really the first clinical chemist that I ever knew. People knew him from the method of doing calcium determinations called the Kramer-Tisdall method.

WARSHAW: Why do you feel such high regard for Benjamin Kramer as a clinical chemist? How was he unique?

NATELSON: Well, he was primarily a chemist. He had gotten into medicine at Johns Hopkins University. He was hired by Johns Hopkins University as a chemist. He proceeded to develop this method for calcium. He's the author of the so-called calcium phosphorous product: the concept that if you multiply the calcium times the phosphorous, you could see what it was doing. That was a well-known technique in chemistry. The number had to be above a certain value in order for a calcification to take place.

He set up experiments in the laboratory. He would raise rats with rickets. Then he would kill them and take their bones and incubate them in little bottles, in order to deposit the calcium and determine the level at which it deposits. He discovered that if you multiplied the calcium times the phosphorous level, you got a number. If you exceeded that number, the bone would calcify. You could say that he was the first clinical chemist I ever encountered.

TRAYNHAM: Well, this year is the fiftieth anniversary, I believe, of the American Association of Clinical Chemists. That's part of the reason for having this interview. We would like for you to comment about your early involvement with the AACC.

NATELSON: Well, I can show you better. I prepared a series of reprints and had Kinko's reprint them. That's the way my wife got killed. She got killed looking for a reprint. She drew out the lowest drawer and stood on that, and tried to get something in the back. She turned around to me and said, "I'm losing my balance." She fell backwards and smashed her head. I feel very unhappy about that situation, because I feel that I was responsible for her death, see, to a certain extent.

TRAYNHAM: Well, you did what you could at the time.

NATELSON: I didn't do what I could. I could have made a stronger effort. I was sitting on the couch, but I couldn't get up. Like you'll see here, I have difficulty getting up, unless I have a little support.

TRAYNHAM: Yes. Well, that's a very sad event, I know.

NATELSON: Let's continue the interview upstairs, in honor of her memory.

TRAYNHAM: You were about to tell us about some of the research you conducted after you had arrived at Rockford Memorial Hospital.

NATELSON: Yes. I concentrated on microchemistry. I developed a machine, which I have in the basement. I have two copies of it. I got a phone call from [Donald F.] Othmer, who has a museum. He wanted me to write up an article on rose oil. I said to him, "You write the article, and I'll publish it." [laughter] I was sick and tired of this business. Nevertheless, after I did my study, I invented this term, you might say, the "immature infant" (2). This is a copy. I made about two thousand copies of this and distributed it at an American Medical Association meeting. If you look at the beginning of the book—I'll give you a copy.

Actually, you'll notice that there are twenty-five physicians who are involved. The principle I established was this: that with chemistry, you could analyze a patient's blood, or some other tissue, find out what his problem was, and also what the solution is. That's essentially what this "immature infant" is. There were twenty-five physicians engaged in this project. I encouraged them. Each of them gave me at least one patient to work with. When you

take the book home, you will see what the current thought was at that time. Here's a copy for you.

TRAYNHAM: I received one. You gave me one. Thank you.

NATELSON: All right. I was up against tough competition. There was a fellow by the name of Smith, who was at Harvard, who had written a book on the premature infant, in which he said that if an infant weighs less than one pound, leave him alone for twenty-four hours. One of the first experiments I did was to test his theory. I weighed a child, and I saw how much fluid he lost in twenty-four hours. Then I tried to bring him back—the fluids. I was unsuccessful. I actually killed that child, so as to prove my theory that the present situation that they used was unsatisfactory.

For the next five or six years, I concentrated on developing a machine that would analyze the blood of infants, and which was good for space. I used space money—space travel money—to do it. I've got the machines, two of them, down in the basement. I used them for fifteen years in the routine laboratory. Then I moved out—I was pushed out by a pathologist.

The general rule was this: they would let you work until you were ready for retirement. Then they would hold an affair in your honor, in which they would give you all kinds of awards, like these plaques. Then they would tell you, "Get the hell out of here," which was a polite way of—this was a routine. I've got a number of plaques all over the place. If you turn around and look up there, you'll see the twenty-ninth Annual Meeting of Clinical Chemistry. I chaired that meeting. Some photographer put together all those pictures, put me in the center, and made that picture. On my job, I came to Rockford.

[END OF TAPE, SIDE 1]

NATELSON: Now, this is the reprint that she was looking to get. I want to give you a copy. You take it with you.

TRAYNHAM: All right.

NATELSON: When I was about sixty-five years of age, I was interviewed by a fellow from the American Chemical Society. All the time, I was a chemist first and a clinical chemist second. He found out that I had made rounds with Benjamin Kramer. That's how I became a clinical chemist.

Now finally, I was visited by Willie [Willard R.] Faulkner. He stayed with me for a

couple of days, and figured exactly what I was doing. He wrote this article (3). With these three articles (4)—you got a copy of this? You ought to be able to write my history without me telling you.

TRAYNHAM: We would like to have you tell us things that we would not find in these documents. Although we are very glad to have these documents as resource and backup material, we specifically would like to record your recollection.

WARSHAW: Sam, you piqued my curiosity when you said you were at Brooklyn Jewish Hospital. You were there for a reasonable amount of time. During that time, were you doing both jobs, high school teaching and researching?

NATELSON: That's right. I would leave my high school job, go to the hospital, and work at the hospital. There I met this guy, Benjamin Kramer. He took me by my hand, led me up to the floors, and had me go from bed to bed saying, "Tell me, what's wrong with this?"

An example: I took the blood of a woman who was suffering from hyperemesis gravidarum, you know. These women, they vomit their guts out when they become pregnant. She had very low potassium. We tried to treat her with salt cubes, you know, made from meat. She didn't respond. I analyzed the cubes and found there was no potassium in them. They had faked it. That was Bovril. I took some meat, and I boiled the hell out of the meat until I got it very concentrated. Then I lyophilized the residue, and then I did a potassium on that. I had potassium. Then I gave that to the woman. After she had had two or three little cubes of this Bovril—it was a homemade Bovril, you might say—she said, "I'm hungry. Give me something to eat." She started to eat and hold her food down. That convinced me that the answer for many diseases is in this type of article by a chemist.

TRAYNHAM: That must have been very gratifying to be able to identify that cause, and to do something about it.

NATELSON: I had a brother-in-law who gave me a rougher problem. He was dying of a peritoneal sarcoma. In other words, there was an article saying that cancer cells tend to be acid. They're metabolizing very rapidly. If you could take advantage of that, you might be able to cure certain types of cancer.

My youngest son, Ethan, had a setup down in Texas where he raised these mice, which had no resistance to any disease. You could inoculate them with any tumor. He put the tumor under the skin and measured the amount it grew, at the same time. Then I injected them with a chemical that would hydrolyze. In other words, I showed hydroxylamine was a poison for cells. It was a mitogen, you might say. Then there was another thing I had discovered, that the roots

of trees were loaded with an amino acid called homoserine, which was a serine with one extra carbon, yet it was not present in any protein. I made the homoserine hydrosolic acid, inoculated the mice in whom we had put a peritoneal sarcoma, then cured the peritoneal sarcoma and killed all the mice. I should have had a reprint of that (5). I don't seem to have one here. Anyway, someone else might pick this up.

That's the job of a clinical chemist. You see, I wanted to make clear that the job of the clinical chemist is to help the physician find the cause of disease and find a cure for the disease.

TRAYNHAM: How would you characterize your relationship with physicians? That is, how would you describe your personal interaction with them?

NATELSON: Well, I should have shown you some letters. My wife used to keep all of the letters. If I showed the letters to the AMA, they'd put me in jail for practicing medicine. Many of the letters said, "My patient was near death and was not surviving. You pulled her out. How you did it with your chemistry, I don't know, but you did it." I have a number of letters like that.

TRAYNHAM: You had the feeling that the physicians really respected you, then.

NATELSON: I was very popular in the place there. When I told them that I was going to leave—when I got a couple of these letters and somebody included a twenty-five dollar check, that was something to hang me. I sent the check back to him and told him that, "I'm not in the practice of medicine." Of course, I really was. In other words, what I said was, "The practice of medicine should include clinical chemistry." That's the message I'd like to leave with you.

You'll read that in the first article here, "Opportunities in Clinical Chemistry" (6). Now what happened—now you'll see the people I had over there. You'll recognize Albert [L.] Chaney was the guy who set up an iodine message. Remember Chaney? Hugh [J.] McDonald—he became president of the VAF; Samuel Natelson; Arnold E. Osterberg; and Joseph I. Routh. All of these people lambasted me for saying that a clinical chemist could be a person who did not have a Ph.D., so I changed it.

That was a turning point in my life, that I was inventing a new science—clinical chemistry—and that the definition of clinical chemistry should include the management of the patient. In other words, if you read in this book, you'll see how you calculate out how much blood the patient needs. If you know the extracellular fluid volume, and you know the weight of the patient, you can easily calculate out how much of a material you need to cure the person.

Remember the title of this article, "Opportunities in Clinical Chemistry" was good. This was the article that, you might say, was the foundation stone of—at least what I consider—the

clinical chemist (6).

TRAYNHAM: When did you first have the idea that clinical chemists needed to be organized into an association?

NATELSON: I had that idea back when I was with Benjamin Kramer.

TRAYNHAM: Did you have a major role in the organization of the American Association of Clinical Chemists?

NATELSON: I organized the thing. You see, these people all claim it. There were nine people there, but the reason they were there was because I invited them. I had to get someone in charge whom they would respect. I put—what's his name again?

TRAYNHAM: Sobel?

NATELSON: No, not Sobel.

TRAYNHAM: Sobotka?

NATELSON: Sobotka, yes. We held a meeting in his office. He brought in his senior technician, [Miriam Reiner], who had written a little booklet on methodology. That qualified her as a clinical chemist.

TRAYNHAM: This was while you were at the Jewish Hospital in Brooklyn.

NATELSON: I was at the Jewish Hospital of Brooklyn, yes.

TRAYNHAM: You had said that when this took place, there were nine people you had gathered together for that organizational meeting.

NATELSON: I would say that there were nine people gathered together.

WARSHAW: Do you remember any of them? Was Benjamin Kramer one of the nine?

NATELSON: No. Benjamin Kramer had become completely involved in his medicine, and became rich.

WARSHAW: Who were some of the invitees who came to Sobotka's office that day?

NATELSON: Well, you have them. You've published them many times. There were some who turned me down.

WARSHAW: Who turned you down?

NATELSON: I would have to look back at my records.

WARSHAW: Was Miriam Reiner one of the people who came to that meeting?

NATELSON: She was Sobotka's senior technician. She was there.

TRAYNHAM: Your position was that the clinical chemist was involved with patients.

NATELSON: My position was self-made. In other words, this one here that says, "A Clinical Chemist Who 'Made Rounds'" (7). I felt that a clinical chemist should make rounds with a physician, go over each patient carefully, see if in any way chemistry can help, and be qualified to help.

For example, if you decide that the extracellular fluid in a patient is twenty percent of his weight, and if he weighs one hundred pounds, then you've got twenty pounds of fluid. With twenty pounds of fluid, you have so much potassium, or so much calcium, or whatever it is to be added to the patient's body to bring him back to normal. It's not very difficult. You just have to know what it's about.

TRAYNHAM: You said, however, that your position was in opposition to some of the others.

NATELSON: My position was in opposition to the whole organization.

TRAYNHAM: What was the organization's position, then?

NATELSON: The organization didn't have any position, except that it was, "Get Natelson." I was public enemy number one.

WARSHAW: When was this "get Natelson" policy or feeling starting to occur? It wasn't in your early days, was it?

NATELSON: Yes. I think it was right from the start, right from the beginning. Whenever we held a meeting, I was invited to the meeting because they didn't know exactly what I stood for. They wanted to throw me out.

TRAYNHAM: Were you ever an officer in the American Association of Clinical Chemists?

NATELSON: No. I was head of the Nominating Committee for many years.

TRAYNHAM: Did that enable you to make sure you stayed?

NATELSON: I would tally up votes, but that's about all.

TRAYNHAM: You were able to pick the people who ran the organization, then?

NATELSON: Sometimes I could be successful. I was a bad chooser.

TRAYNHAM: What was the relationship of the AACC to other scientific organizations?

NATELSON: Well, every scientific organization looked at them with disrespect, because they took such a meaningless position. If you read Sobotka's initial speech, most of that was material that I had told him. His first speech as president of the society was that the chemist should involve himself more with a doctor and be involved in the treatment of the patient. That is described in here.

TRAYNHAM: Well, that was certainly your position.

NATELSON: It was my position right from the start.

TRAYNHAM: When did you think that the AACC departed from that position?

NATELSON: I think that the biggest influence against my position was Mort Schwartz.

TRAYNHAM: Was he a clinical chemist? Was he president of the organization?

NATELSON: No. Every time I would appear at a meeting with the government holding a hearing, he was there. He had a collection of about five or six people with him, who all voted against me. I would use the standard argument that a nurse with eight years' experience doesn't make her a doctor. You see, I said, "A clinical chemist is a scientist like any other scientist." I can show you in here.

TRAYNHAM: Well, let me turn to a slightly different area for a minute. What do you perceive to be the significant contributions of the AACC in the field of clinical chemistry?

NATELSON: I feel that the contributions I suggested at the beginning, in this little booklet, are still the same. Get the data. Measure the data. See if you can find some chemical way of treating the disease.

TRAYNHAM: Do you think that the American Association of Clinical Chemists has been particularly helpful, then, to clinical chemists throughout the fifty years of its history?

NATELSON: No, it hasn't been helpful. It's been helpful in a financial way. Clinical chemists today are paid a little better than they used to be paid. At the time that I got involved in it, they were not. A housewife who could handle a frying pan became the clinical chemist.

Do you remember when—you were in the middle of this—that war was going on? He was in the middle of the war. What happened was that a number of people on research grants were appointed to universities. When money became tight and they eliminated these grants, then these people became supernumerary and they became unemployed. I searched them out,

and somehow or other, I found out Myron [M. Warshaw] was one of them. If you hired one of those, the government would pay him the same salary that he got as professor at the University, if you taught him a new science. I started that method of publishing monographs for the university. That "Techniques of Clinical Chemistry" was with my assistant, whom I imported from Germany (8). His name was [Peter] Haux, I believe.

WARSHAW: Sam, I'd like to return to the American Association of Clinical Chemistry briefly, if I may. When it first started back in 1948—when you helped start it—what was the criteria for membership? Was there a limitation at all?

NATELSON: There was no limitation. Anybody who said he wanted to join could join.

WARSHAW: All right. There was no requirement that you had to be a Ph.D., then.

NATELSON: No.

WARSHAW: How did it differ from other, similar organizations, such that this requirement was not deemed necessary?

NATELSON: There was no program in clinical chemistry to train clinical chemists.

WARSHAW: Yes, until later on.

NATELSON: That came later.

WARSHAW: Yes. In the middle 1970s, when the Chicago group decided to form the National Academy of Clinical Biochemistry, what were the changes, or why did they form that?

NATELSON: They formed that under the influence of Mort Schwartz and his gang—that's what I refer to them as. At least I got one concession from the clinical chemists. That was the entitlement as fellow. If you had taken your boards and passed your boards, and you had a Ph.D., you became a fellow. Well, Mort Schwartz succeeded in getting that abolished. Not only did he get it abolished, but he went down to Washington to debate with me against a clinical chemist having a Ph.D. The government was fair about this thing. They wanted to find out what all this was about. There was not only Mort Schwartz, but he had a whole gang of

them. Some of them then became president of the society [AACC]. I was pushed aside as a fly in the ointment, you might say.

[END OF TAPE, SIDE 2]

NATELSON: You get a picture of the history of clinical chemistry from these three reprints, and the copy of that, the *Immature Infant*. I first became a national figure with this booklet, you see (2). It was not only me, but there were two other doctors, particularly Dr. [Woodruff L.] Crawford and Dr. [Franklin A.] Munsey. I convinced them that by working with their infants, the clinical chemistry had something to offer. I wrote this booklet completely from beginning to end, and they endorsed it. All the physicians on the staff at Rockford Memorial Hospital got to know me. They were very enthusiastic in supporting me.

TRAYNHAM: Do you feel that through its fifty-year history AACC has been responsive to member needs?

NATELSON: I don't know if they're responsive to member needs. I don't believe that's the way you should put it.

TRAYNHAM: How should we put it, then?

NATELSON: It should be put in this way. What is a clinical chemist? Should a clinical chemist be involved in the management and treatment of the patient? Should he develop new and better ways of treating disease, and use his chemical knowledge? Should he manage operations in various hospitals with that in mind? That's essentially what I feel a clinical chemist is.

TRAYNHAM: Do you feel that the Association helps provide that kind of focus or interaction?

NATELSON: The Association has taken a laissez-faire attitude. They have not supported, yet they did abolish the fellowship. The way it was abolished was that a meeting was held. One of Mort Schwartz's colleagues got up and made a motion that they should abolish the concept of fellow. It was seconded and it was turned down.

TRAYNHAM: Did they have any fellows at that time?

NATELSON: There were many fellows.

TRAYNHAM: Did they lose their title of fellow at that time?

NATELSON: That's when they lost their title of fellow. They waited until the majority of people in there who weren't supporting me—I was on one side, and they were on the other side—that the fellow was an essential part of the objective of the society. They waited until they got a majority. Then they voted again. They kept voting. It was an illegal system that they used. That was the way they operated.

TRAYNHAM: Did you have any idea why they opposed the title of fellow?

NATELSON: Yes. They felt that I was requiring too much of the clinical chemists; that the clinical chemist was not in any way prepared to help the physician in treating the patient; and that therefore, they should not have the title of fellow. I felt that he had the background, and that with very little training he could go on. For example, in this booklet I point out the fact that I'm using the term "immature infant" because I can't think of any other term (2). An immature adrenal gland, I said, adrenal immaturity. There's no evidence that the adrenal is involved at all. As a matter of fact, it's not involved. What is wrong with the premature is its kidneys are not properly developed to handle the retention of sodium.

TRAYNHAM: You've spoken a bit about some of the negative aspects of AACC during your career, and your conflicting opinions with some of the persons in it. Can you identify any particular positive changes in AACC during your career?

NATELSON: As far as I'm concerned, I have not seen any positive changes. I believe that they've taken the position of supporting—that's a pathologist's job. The position they take is that the pathologist should run the chemistry lab. It's a source of income, a huge source of income. That's the only thing that counts.

TRAYNHAM: Were the pathologists the persons who were taking that position then?

NATELSON: Pathologists? Many pathologists did not feel that that was the case. They welcomed the chemist. I can't say that about every pathologist, but there were some pathologists who took advantage of something dropped in their lap. They became the clinical chemists, if you want to call it that.

Many of the private outfits opposed it. As a matter of fact, I have an award here from one of the commercial laboratories that gave me an award trying to shut me up because I was fighting them. It didn't help.

TRAYNHAM: It didn't work, I guess.

NATELSON: Didn't work, but I took their award. [laughter] I hung all the awards up on the walls. You see them all around the room. This is my awards room.

WARSHAW: I received the impression that some clinical chemists practice clinical chemistry similarly to the way you describe they ought to, depending on their situation.

NATELSON: I don't know of any. We put it that way. You probably will practice it to a certain extent.

WARSHAW: Yes, but that is actually very limited when one has a private practice. However, in the university setting, some do practice clinical chemistry.

NATELSON: I think that it's worse in the university setting than anything else. I tried to practice clinical chemistry at the veterinary school. I established norms. I established a course. The veterinarian was very anxious to learn about this. What happened was, I started with about five people. I ended up with about thirty people. They started coming in and listening to the lectures because they all had animals to deal with.

How could you tell what the normal level of a chloride was? If you never did a chloride determination before, how would you interpret it, especially with animals? There's a wide variation among animals as to what they normally run. I have not lived long enough to see the clinical chemist get what he should. In other words, if the clinical chemist took my pathway, they would all be rich. They would be very wealthy because they would be practicing medicine to a certain extent, like my son. A clinical chemist would be respected.

TRAYNHAM: You mentioned that your son is a physician. Do you think he respects clinical chemists in the way that you would likewise do?

NATELSON: No.

TRAYNHAM: Oh, really?

NATELSON: He tries in every possible way to interfere with my work. He feels that I'm invading his pasture.

WARSHAW: What about Ethan?

NATELSON: He's different. He works with me. He's reasonable.

WARSHAW: You wrote a book with him.

NATELSON: That's right. When he started to study the literature, he realized that I was right. Well, I wrote a number of books. I started writing a series of books on clinical chemistry. What is that?

WARSHAW: That's your book with your son Ethan (9).

NATELSON: Yes. There's a principle to apply clinical chemistry. In my books I don't criticize anybody. I just say what I think ought to be done.

TRAYNHAM: I would like to touch briefly again on the subject of the AACC. Even though you've had differences of conviction from some of the members, did you maintain your membership in the association all through your career?

NATELSON: Yes. I refuse to give up, you might say. As a result, I paid my dues like everybody else.

TRAYNHAM: Did you find that attending the meetings was helpful in your career?

NATELSON: Yes, I think so.

TRAYNHAM: Would this be in terms of interacting with other clinical chemists?

NATELSON: I was a spy. I found out what the other side was doing.

TRAYNHAM: The contact with other members of the association, I presume, was important to you.

NATELSON: Yes. You see, I was more than a clinical chemist. I was actually, one might say, an engineer to a certain extent. If you look at that cabinet over there against the wall, that's made of pure mahogany all the way through. I made four such. Here's another one. They're very heavy.

TRAYNHAM: Did you build these cabinets yourself?

NATELSON: Yes, I built these cabinets myself. I enjoy doing that kind of work.

WARSHAW: Sam, as I recall, one of the things to which you made a major contribution in clinical chemistry was your desire, and interest, and explorations along the lines of miniaturizing things to use low volume, or microtechniques. In fact, you wrote a book (10).

NATELSON: That came from my job, my first major job.

WARSHAW: Would this have been at Rockford?

NATELSON: At Rockford Memorial Hospital.

WARSHAW: Give us some background of how this evolved. You expressed so much interest in microclinical chemistry.

NATELSON: Well, eventually I tried to make a machine that would do this automatically. I had capillaries built. That came about from my relationship with the NASA. How do you draw blood in space in a weightless atmosphere without an atmosphere—with an uncertain atmosphere? I decided to use a capillary. Just stick the finger and put the capillary in, and let it run up to the end. I built two machines. I employed two engineers, who were in the business of machining stuff. At my direction, they made these two machines. One I set up in my laboratory

to do phosphorous. Do you remember that? The other I set up to do infrared analysis, because I was looking at blood, you know. I was looking at the hemoglobin and other related materials. I have them down in my basement.

WARSHAW: Sam, of all the patents you had, the fifty-odd patents, what do you believe is your most important one?

NATELSON: It's not what I believe is the most important. It's what has been most successful: the one that makes rose oil from phenyl ethyl alcohol. It turns out to be the simplest invention. It's made several companies very rich.

WARSHAW: Did this enrich you as well?

NATELSON: No. I'm not a good businessman.

TRAYNHAM: Well, among your clinical chemistry inventions, which one do you think has been most successful?

NATELSON: The very idea of using small volumes of material. You know, the machines that pick up with a very fine capillary suck up small amount—ten microliters, five microliters. The general idea of using small amounts of materials.

TRAYNHAM: Do you feel at ease or content with the development of the field of clinical chemistry today?

NATELSON: No.

TRAYNHAM: What major changes would you like to see in the field itself?

NATELSON: I would like to see the clinical chemist, first of all, get paid a decent salary. A few of them are. I'd like them to have a position of the pathologist—in other words, equivalent to the pathologist, and the head of any department. See, when I was at Michael Reese Hospital, I was head of the department of biochemistry. Actually, I was a member of a group of heads of departments of the whole institution. I had a tremendous amount of influence on the policies of the hospital. In other words, I would like to see the clinical chemistry be taught in the medical

schools as a requirement.

TRAYNHAM: Do you see any indication that the field is moving in that direction?

NATELSON: No. I don't see any indication. I see the pathologists getting richer and richer. That's about all, but they're called pathologists.

TRAYNHAM: What do you think is going to be the future of clinical chemistry?

NATELSON: I believe, eventually, the clinical chemist will be recognized as an important individual in the hospital, and in the management and treatment of patients. I think that time is coming.

TRAYNHAM: What do you think is leading to that change from the way things are now, as you perceive them?

NATELSON: I think a lot of things. Certain institutions are centers of learning for all over the country. People are going to places like the Rockefeller Institute to be treated for particular diseases. I believe that that is the motivation. The motivation for any change will be an economic one.

TRAYNHAM: Persons who have previously written accounts about you, including two of these photocopies that you gave us here, emphasize your seemingly boundless energy. Do you see yourself that way?

NATELSON: I don't know. I was basically originally an athlete, you might say. I ran for my elementary school in the one hundred-yard dash. I ran for my high school. I played football. My sport was baseball. I still have a broken finger from the Texas League trying to make me into a catcher. In those days, you couldn't grab the ball with your glove. Your catcher's mitt was like a spare pillow. You had to go like this—catch it, and over and out. I was just a little slow, and broke my finger.

TRAYNHAM: It looks as though it's crooked just right for putting over the end of a pipette.

NATELSON: I was also a pitcher. It helped me as a pitcher. I could throw a curve that broke

about three feet from the plate.

WARSHAW: Well, Sam, I was reading about your technique for batting. Instead of following the pitch as it came towards you, you set up a focal plane.

NATELSON: That's right.

WARSHAW: Tell us about that.

NATELSON: I used to watch until the pitch came into my view. They used to tell the batters, "Look at the pitcher." I say, "Don't look at the pitcher. Look at the plate. In the view, you have your plate, then an area here. When the ball comes into that area, then you swing." It didn't make any difference where I was. I was always the best hitter.

TRAYNHAM: Well, it worked for you.

NATELSON: The last time I batted, I batted .385—before the Texas League became a big league, when it was a minor league.

TRAYNHAM: Did you ever have an ambition to join the big league?

NATELSON: While I was catching for this team, I got a notice that I had been appointed at NYU to become a teaching fellow. I quit my job and I went for a tremendous reduction in salary—about thirty-five dollars a month—to become a teaching fellow.

TRAYNHAM: Did you become a fellow because it was more interesting to you, then?

NATELSON: Well, I was not a true athlete. I was essentially an athlete only because there was nobody else around who could bat .385, you see. I liked to play ball as a sport. I liked to hit the ball very far. I consider my major goal in life to upgrade the role of the clinical chemist from that of failure. I've lost to the pathologists and to private industry.

TRAYNHAM: Well, when you started out your career in clinical chemistry, there was really hardly a field of clinical chemistry. You had hardly any role models to attract you to the field.

NATELSON: No. I had no role models.

TRAYNHAM: What persuaded you to give up a very promising start in industrial chemistry and go into clinical chemistry?

NATELSON: Well, because you follow your nose, you see. That's the way the cookie crumbled. I happened to be in a hospital. I happened to have a job in a hospital. I didn't say, "I'm going to quit now, and go and do this." I just did what was—

TRAYNHAM: What needed to be done.

NATELSON: What I thought needed to be done.

TRAYNHAM: What prompted you to take that first job in the hospital?

NATELSON: Nothing. I was teaching school at Girls Commercial High School. There was an annex to some other school. When I went into the laboratory, the laboratory person welcomed me. That was Albert E. Sobel. He was hired previously by Benjamin Kramer. I think you'll find his picture in one of these.

Sobel, of course, didn't have the philosophy that I had. He went along with Sobotka, although Sobotka eventually was won over to my position. If you heard his inaugural speech, when he was first elected president, in his speech he said, "A clinical chemist should be consulted in the management of the patient."

WARSHAW: Sam, I'd like to go back to when you had this meeting that initiated the founding of the AACC back in, I assume, 1947. Apparently, in one of your articles, you listed the participants in that first meeting (3). There really were nine participants. One of them was a Max [M.] Friedman.

NATELSON: Max Friedman was a creation of Harry Sobotka. Max Friedman was working for a small hospital and also had a private small lab. Harry Sobotka enlisted him to join the group. He eventually became president of the society. He wasn't too bright.

WARSHAW: Tell us about Julius [J.] Carr.

NATELSON: Julius Carr was a nice guy. He also was a product of Albert E. Sobel. He never did make a decent living.

WARSHAW: Now, did Sobel move from Brooklyn Jewish Hospital to another hospital in New York?

NATELSON: No. He was paid very well at the Brooklyn Jewish Hospital. When Kramer left, or retired, Sobel took over his job. That happened in many places. For example, it happened at Cook County Hospital. When the fellow in charge of the chemistry lab retired. Do you remember his name?

WARSHAW: Would this have been [Alvin] Dubin?

NATELSON: Dubin, yes. He took over. Dubin was a technician. He had no degree.

WARSHAW: Tell us about Mary [H.] McKenna.

NATELSON: Mary McKenna was a friend of mine from my days at NYU. I don't know too much about her. She was involved in clinical chemistry. Many chemists who were trained in colleges eventually got jobs as clinical chemists at hospitals.

WARSHAW: Mary McKenna had a doctorate degree from NYU, then?

NATELSON: Yes.

WARSHAW: Let's see. You mentioned two other people in that group. Was one of them Joseph Kahn.

NATELSON: Joseph Kahn died about that time. He was also a friend of Sobel's and a friend of Sobotka, but Sobotka was dead by then.

WARSHAW: Louis Dotti. Do you remember that name?

NATELSON: Dotti, yes. Dotti was in charge of the laboratories at Presbyterian Hospital in New York City.

WARSHAW: Sam, I think I know your feelings of why clinical chemists should start a society. What do you think some of these people were interested in?

NATELSON: They were motivated by an invitation from Harry Sobotka. He loaded his meeting with his friends. He just called them and said, "Will you come attend the meeting?"

WARSHAW: Were these some of the major clinical chemists in New York City at the time?

NATELSON: I wouldn't say they were the major clinical chemists.

WARSHAW: Who was left out?

NATELSON: I don't know who was left out, because I didn't know all of the clinical chemists. Mary McKenna was a friend of Harry Sobotka and Sobel. Both of them probably contacted her.

WARSHAW: When you look back, of all the people you associated with in the years you were in clinical chemistry and in the AACC, who are the individuals that you still have a warm feeling for and liked?

[END OF TAPE, SIDE 3]

WARSHAW: You had a warm feeling for Dotti, I believe.

NATELSON: Yes. I had a warm feeling for Mary McKenna. Several people. There were several people among the nine you didn't mention who after that meeting quit and refused to be part of it, because Sobotka was dominating the meeting.

WARSHAW: In later years, of whom do you think very highly? I'm thinking of later, you

know—the 1970s and 1980s.

NATELSON: There are several, but I've forgotten their names. You see, you have to remember that I have an approaching Alzheimer's disease.

WARSHAW: I wouldn't think so.

NATELSON: Well, you may not think so, but I know so. I've been taking such things as ginkgo, you know—the extract of the ginkgo tree. I've been drinking a lot of warm hot tea. Papers appear from time to time, comparing those who drink hot tea and those who drink coffee. They say if you drink hot tea, especially black tea, then you have a less severe case of Alzheimer's disease.

TRAYNHAM: Do you think it works with you?

NATELSON: I don't know. See, I haven't got much of a memory.

WARSHAW: Well, tell me, do you remember Mort [Morton B.] Epstein?

NATELSON: He was the one I was trying to think of. Mort Epstein's son committed suicide. Mort Epstein always sided with—whenever I was at a meeting, everybody was against me because I was a purist. I said that the clinical chemist should be a clinical chemist.

TRAYNHAM: Well, during your career you were at several different hospitals. You chaired the department of biochemistry after you left Jewish Hospital. In which one of those positions did you think you had the best opportunity for your career development?

NATELSON: I didn't have a good opportunity in any of them. For example, I was at the St. Vincent's Hospital. I moved my x-ray spectrometer there. They made me sign a paper, saying that if anybody got hurt, I would be responsible personally for the x-ray spectrometer. That's the kind of influence I had. The more they opposed me, the stronger I became. I'm a very stubborn guy.

TRAYNHAM: What was it that persuaded you to move to St. Vincent's from Rockford Memorial Hospital, then?

NATELSON: I started getting letters thanking me for helping them save their patients. I knew that that meant certain jail for me. There would be one doctor who would put in an official complaint to the AMA. The AMA had made a deal with a chemist—a clinical chemist—in 1929, that they would not interfere with the development of clinical chemistry, but they did. The AMA would like to get some of these letters that my wife had.

WARSHAW: Sam, you would have had very good opportunities at Rockford, then.

NATELSON: Yes. At Rockford I convinced the doctors that I was useful to them by working them with patients. For example, I went to New York City to look for a job. I was treating a patient who had a ruptured appendix. I told the people there that at the Brooklyn Jewish I had seen something like ninety patients who had a ruptured appendix. They all referred to pain to some other part of the body. There were several physicians who said this patient had a ruptured diverticulum. You know, a diverticulum is a part on the opposite side of a body. I said to them, "If anybody here wants to take my bet, I'll bet them a dollar to one set that this person does not have a ruptured diverticulum." They said, "How do you know that?" I said, "I used to make rounds at the Brooklyn Jewish Hospital. I saw about ninety patients with a ruptured appendices." They all had pain. They all had referred the pain to the other side of their body. Will you read it when you get home?

WARSHAW: Sam, if I understand your explanation, you left Rockford because you were afraid that the AMA would—

NATELSON: Get after me.

WARSHAW: You mean, because you participated in patient care so intimately?

NATELSON: That's right.

WARSHAW: You spent only a year at St. Vincent's before going to Roosevelt Hospital, I think it was.

NATELSON: Well, at St. Vincent's the nuns were terrible. They kept bothering me with my x-ray spectrometer. They felt that it was a public menace.

WARSHAW: Did you take your x-ray spectrometer to Roosevelt with you?

NATELSON: Yes. They felt that I should be personally responsible for it.

TRAYNHAM: Was the attitude at Roosevelt better toward you than at St. Vincent's?

NATELSON: There was a Sister assigned above me to just watch that machine. Her name was Sister Henrietta. She would hang around and watch to see to it that nobody went near the x-ray spectrometer. I never did. Later on, it turned out that x-ray spectrometry was used by NASA in analyzing moon rocks and things like that.

TRAYNHAM: Did you find the reception and opportunities at Roosevelt Hospital better than you had found at Saint Vincent's?

NATELSON: No. I never found any acceptable place—as acceptable as Rockford Memorial—the reason being that this one person, Woodruff L. Crawford, brought me into Rockford. He sort of felt responsible for me. He would pay close attention to what I was doing. He was very helpful. Munsey was his assistant. These three doctors were helpful and saw how I operated. They saw the logic of what it was.

WARSHAW: What was it like to be a clinical chemist at Roosevelt?

NATELSON: At Roosevelt? That's a good question. I didn't get a chance to practice as a clinical chemist at Roosevelt.

WARSHAW: Well, you must have made a pretty good name for yourself. Didn't Michael Reese Hospital invite you to come back to Illinois?

NATELSON: Well, my reputation was made in Rockford.

WARSHAW: All right. What got you to go back to Illinois?

NATELSON: I wanted to get away from these letters that started to pile in. My wife has a

bunch of them.

TRAYNHAM: Well, I suppose you officially retired in 1979 when you were seventy years old.

NATELSON: That's right.

TRAYNHAM: You moved here to Knoxville. What prompted you to choose Knoxville as the place for your retirement?

NATELSON: My son invited me to come here. Well, what I intend to do is sell this house and get out of Knoxville.

TRAYNHAM: Where do you want to go?

NATELSON: I will go to my brother's house.

TRAYNHAM: Where is that?

NATELSON: That's in New Jersey. He has a son who lives in Montana. I may end up in Montana.

TRAYNHAM: Where is your son Ethan living?

NATELSON: Ethan lives in Texas. Had I known what I know now, I would never have moved into Knoxville. I would have moved to Texas.

TRAYNHAM: Well, while you've been in Knoxville, you've had an appointment as adjunct professor at the College of Veterinary Medicine. Have you found that to be reasonably satisfying?

NATELSON: That's just on paper.

TRAYNHAM: You haven't had anything to do there?

NATELSON: No.

WARSHAW: I came to visit you one time.

NATELSON: I lectured to the students there on the use of clinical chemistry in animals. I gave

courses.

WARSHAW: You had office space and lab space.

NATELSON: I had office space and lab space.

TRAYNHAM: That must have been satisfying for your retirement period.

NATELSON: Yes, that was very satisfying.

TRAYNHAM: Well, can you think of anything else that you need to tell us to make a story about your career and your association with AACC complete?

NATELSON: No.

TRAYNHAM: Dr. Warshaw, can you think of more that you want to ask?

WARSHAW: Well, Sam, let's talk a little about Ethel [Natelson]. She played a role in your career through the years. Going back in time a little bit in the early days of your career, can you remember how Ethel participated?

NATELSON: She never participated much in my career. She went to Brooklyn College and was a bookworm.

WARSHAW: Sam, I have some good memories of you and Ethel. What did you do at Michael

Reese every Christmastime?

NATELSON: Christmastime, yes. I used to give out gifts to the technicians.

WARSHAW: They put on a potluck dinner with all the ethnic dishes, right?

NATELSON: That's right.

TRAYNHAM: Well, Dr. Natelson, you've had a very successful career.

NATELSON: I don't know. It depends. It's been successful for other people, but not for me. I have not achieved what my goals were.

TRAYNHAM: What were your goals?

NATELSON: My goals were to make the clinical chemist a self-respecting individual.

TRAYNHAM: You don't think they are self-respecting?

NATELSON: No. He's still a tool of the pathologist.

TRAYNHAM: You certainly have developed a number of procedures that have bettered medicine for lots of patients.

NATELSON: That's true. I didn't develop it for the patients. I developed it for <u>a</u> patient. In other words, when I had a particular patient. When you read this book—you've got a copy of this, I hope (2).

TRAYNHAM: Yes.

NATELSON: You'll see that I call it the condition of the immature infant. Actually, I'm really saying that for want of a better word, I'd call it adrenal immaturity. That's what would happen

if he did have adrenal immaturity. These are different points—high points—in my career, you might say, these three papers (4). This is my initial conception of the idea of a clinical chemist society (4c). A member from the American Chemical Society came to visit me. He wrote this article (4b). This is the final article by Faulkner, who wrote the article reviewing my career (4a). This is fairly complete. You see, what they all are influenced by is the fact that when they came here they saw me working outside, pouring cement or concrete, or something like that you see. I like to do that. See, I like to build something, like these bookcases. They're too big. If I had it to do over again, I'd make them smaller.

TRAYNHAM: Well, they're filled up with books. You'd have to have more of them if you had them smaller.

NATELSON: That's right. I've got two more of them down in the basement. I didn't show you those.

TRAYNHAM: You referred during the conversation so far to your two sons, Stephen and Ethan. Did you have any other children?

NATELSON: Yes. I had two girls. One was Lisa, and the other was Nina.

TRAYNHAM: Are they professionals also, like your sons?

NATELSON: I think so. Lisa works for the CIA [Central Intelligence Agency].

TRAYNHAM: What does she do there?

NATELSON: She now has the highest job that she can have in her category. She went to the University of Pittsburgh. She has a Ph.D. in linguistics. She's been figuring out new and better ways of training spies. In other words, she gets behind a curtain of some sort and has the spy interviewed by someone who's looking to see if he's a spy. If he's unsuccessful, then she applies that she feels she's been successful. If he is successful in calling out which of the five or six people whom they have is a spy—in other words, she teaches them to speak the native language of a particular community. Rather than the book learning. She invented that system.

TRAYNHAM: Which daughter is that?

NATELSON: Lisa. Her full name is Elissa Rebecca.

TRAYNHAM: What does your other daughter do?

NATELSON: She has taken up with animal rights. She makes recordings of teaching sessions for Arab and Jewish children in Israel. She called the organization CHAI, which means "life" in Hebrew. It's officially the Committee to Help the Animals in Israel. She organized the thing and has raised money for it. I've given her money for it.

TRAYNHAM: Does she live in Israel?

NATELSON: No. She visits Israel and goes from school to school, both Arabic and Israeli, and makes speeches.

WARSHAW: Where does Lisa live?

NATELSON: Lisa lives in Washington, D.C.

TRAYNHAM: What is the name of your other daughter?

NATELSON: Nina Beth.

TRAYNHAM: Nina.

WARSHAW: Where does Nina live?

NATELSON: Nina lives in Washington also. She's the daughter named after my mother. My mother's name was Bashahenna—Bessie Anna or Betty Ann. She has her name reversed, Ann Betty. Well, Nina Beth we called her when she was young. That's my younger daughter. They're both professionals.

TRAYNHAM: You said you have about seven grandchildren?

NATELSON: Yes. Most of them are female.

TRAYNHAM: Do you think any of them will become a clinical chemist?

NATELSON: No. They've all chosen their careers by now. The girls have their careers as, you might say, instructors or teachers. The boy is still in the formative stage. I don't know what his career is going to be. I've helped him go to Israel. It has paid off. I went to synagogue during the high holidays. They got new books, the print got smaller, and the pages got shinier. So, they were very difficult for a person with my limited vision to see. He read it to me as fluently as you can. That was worth all the money that I spent for him.

TRAYNHAM: He read it to you in Hebrew?

NATELSON: Yes, he read it to me in Hebrew. Of course, I translated it into English.

My oldest son, Stephen, has married. He started out by living illegally with a woman. She was pregnant. I paid him the money to go to Cuba so she could get an abortion. He then came back. When he came back to Knoxville and he took up with a nurse. She was pregnant. He married her, and he had two more children. The children are adorable.

WARSHAW: Sam, is Nina married?

NATELSON: Nina, yes. She's married to a fellow by the name of Cohen.

[END OF TAPE, SIDE 4]

WARSHAW: Sam, how old are your children?

NATELSON: Well, I'll start from the top. The doctor who I live with now—he's sixty.

WARSHAW: Stephen?

NATELSON: Yes. Then the number two boy, Ethan, he's fifty-six. Lisa is fifty-two. Nina is forty-nine.

TRAYNHAM: Well, can you think of anything else that you would like to tell us about your family or your career?

NATELSON: No. I would only like to say that I'm glad you gentlemen came here. I was able to give my message to the clinical chemists as a whole.

TRAYNHAM: Well, we have it recorded in your own words.

NATELSON: That's right. In other words, I feel that the clinical chemist should concern himself with not only the management of laboratories, but with the management of the patient, and act as a consultant to the medical staff as a specialist.

In other words, the physician will hire a specialist to do surgery for him, in which he is not skilled, by a surgeon who is approved by and has his medical boards. Well, when a surgeon or a physician has a patient whom he is treating, he should consult a clinical chemist. The clinical chemist should have the capability of using his science to investigate what's wrong with the patient, and how would be the best way to go and treat it.

TRAYNHAM: Do you think that physicians in general are inclined to consult clinical chemists in that way?

NATELSON: No. They're not inclined to consult them now. If they had the experience of the clinical chemists at Rockford Memorial Hospital, they would, see? I have worked with physicians who started out by giving their patients potassium penicillinate because they're afraid of sodium. They read somewhere in a book that sodium is a bad thing for patients. They've even given potassium penicillinate to a patient who has low potassium. Now, of course, they would never do a thing like this. They would consult with a clinical chemist if they could find one, or they would try to act as a clinical chemist would act—in some way to use chemistry to treat their patients.

TRAYNHAM: Well, I want to thank you for participating in this interview for the Chemical Heritage Foundation and for the American Association of Clinical Chemists. I'm sure that the archival record of your recollections of your career, and the message that you've given, will be a valuable resource for persons in time to come.

NATELSON: If it saves one life, then it's worthwhile. For example, there was a patient who was very sick—that patient that they had a meeting on—and decided that he had a ruptured diverticulum. A ruptured appendix is a dangerous thing. Today we have penicillin products. You load the patient up and keep him alive. I've seen patients loaded up with penicillin. Then the ruptured appendix is sutured closed and washed in antiseptic fluids. The patient then recovers. I've never seen any of them recover if they were surgically treated for a ruptured diverticulum that they don't have.

I recognize the fact that the clinical chemist has a definite place in the community, in the medical community, and that he should use his skills for helping the physician manage and treat the patient, rather than to make money. If the clinical chemist opens up a private laboratory, he will make large sums of money as the analysts' analyses come in. If he tries to set up a practice to advise the physician on how to treat the data, he would be doing something much more useful. That's the message I would like to teach.

TRAYNHAM: Well, I hope that this recording will help spread your message more effectively than perhaps it might have been spread before.

NATELSON: I hope so, too.

TRAYNHAM: Thank you very much for giving us this time today.

NATELSON: Thank you for coming here.

TRAYNHAM: We're almost on top of your birthday. I hope that you have a very happy birthday celebration on Saturday.

NATELSON: Thank you very much.

[END OF TAPE, SIDE 5]

[END OF INTERVIEW]

### **NOTES**

- 1. S. Natelson, "Rearrangement of Alkyl Phenyl Ethers on heating at Moderate Temperatures. Synthesis of Tertiary Amyl, Tertiary Butyl and Diisobutyl Phenols," *Journal of the American Chemical Society*, 56 (1934): 1583-1586.
- 2. S. Natelson, W. L. Crawford, and F. A. Munsey, *Correlation of Clinical and Chemical Observations in the Immature Infant: A Working Manual for Physicians and Chemists* (Rockford Health Department and Illinois Department of Public Health, 1952). See Chemical Heritage Foundation Oral History Research File #0166.
- 3. W. R. Faulkner, "Samuel Natelson: Clinical Chemist," *Clinical Chemistry*, 32 (1986): 216-220.
- 4a. W. R. Faulkner, "Samuel Natelson: Clinical Chemist," *Clinical Chemistry*, 32 (1986): 216-220.
- 4b. "A Chemist Who 'Made Rounds," Chemical Technology, 6 (1976): 159-166. See Chemical Heritage Foundation Oral History Research File #0166.
- 4c. A. L. Chaney, H. J. McDonald, S. Natelson, A. E. Osterberg, and J. I. Routh, "Opportunities in Clinical Chemistry," *Chemical and Engineering News*, 32 (1954): 4097-4102.
- 5. S. Natelson, "Metabolic Relationship Between Urea and Guanidino Compounds as Studied by Automated Fluorimetry of Guanidino Compounds in Urine," *Clinical Chemistry*, 30 (1984) 252-258.
- 6. A. L. Chaney, H. J. McDonald, S. Natelson, A. E. Osterberg, and J. I. Routh, "Opportunities in Clinical Chemistry," *Chemical and Engineering News*, 32 (1954): 4097-4102. (See Appendix A)
- 7. "A Chemist Who 'Made Rounds," Chemical Technology, 6 (1976): 159-166.
- 8. S. Natelson, *Techniques of Clinical Chemistry, Third Edition*, Springfield, IL: Charles C. Thomas, 1971. (See Appendix B)
- 9. E. Natelson and S. Natelson, *Principles of Applied Clinical Chemistry Volumes 1-7*, New York: Plenum, 1980.
- 10. S. Natelson, *Microtechniques of Clinical Chemistry*, Springfield, IL: Charles C. Thomas, 1952.

### INDEX

A Alzheimer's disease, 28 American Association of Clinical Chemists (AACC), 8, 12, 14-18, 20, 25, 27, 32, 37 American Chemical Society, 9, 34 American Medical Association, 8, 11, 29
B Brooklyn College, 32 Brooklyn Polytechnic Institute, 7 Brooklyn, New York, 1
C Carr, Julius J., 26 Central Intelligence Agency (CIA), 34 Chaney, Albert L., 11 Chemical Heritage Foundation (CHF), 37 City College of New York, 2-3 Committee to Help the Animals in Israel (CHAI), 35 Cook County Hospital, 26 Crawford, Woodruff L., 17, 30
<b>D</b> Dotti, Louis, 27 Dubin, Alvin, 26
E Epstein, Morton B., 28
Faulkner, Willard R., 9, 34 Friedman, Max M., 25
<b>G</b> Girls Commercial High School, 5-6, 25
H Harvard University, 9 Haux, Peter, 16 Homoserine, 11
I Indiana University, 6

```
Jewish Hospital of Brooklyn, 6-7, 10, 12, 26, 28-29
Johns Hopkins University, The, 6-7
K
Kahn, Joseph, 26
Kramer, Benjamin, 6-7, 9-10, 12-13, 25
\mathbf{M}
McDonald, Hugh J., 11
McKenna, Mary H., 26-27
Michael Reese Hospital, 22, 30
Microchemistry, 8
Microtechniques, 21
Munsey, Franklin A., 17, 30
Ν
Natelson, Samuel
       baseball, 23-24
       children, 11, 36
       daughter, Lisa, 34
       daughter, Nina, 35
       father, 1-2
       mother, 2, 35
       son, Ethan, 20, 31
       son, Stephen, 34, 36
       wife, Ethel, 8, 11, 32
National Academy of Clinical Biochemistry, 16
National Aeronautics and Space Administration (NASA), 1, 21, 30
New York City, New York, 27, 29
New York University, 3-4, 26
Niederl, Joseph B., 4
\mathbf{0}
Osterberg, Arnold E., 11
Othmer, Donald F., 8
Oujevolk, George B., 4
P
Pittsburgh, University of, 34
Presbyterian Hospital, 27
```

### R

Reiner, Miriam, 12-13 Rockefeller Institute, 7, 23 Rockford Memorial Hospital, 7, 9, 17, 21, 28-30, 37 Rosevelt Hospital, 29-30 Rose oil, 4, 8, 22 Routh, Joseph I., 11

### $\mathbf{S}$

Schwartz, Mort, 15, 16 Sobel, Albert E., 7, 25-27 Sobotka, Harry H., 6, 12-14, 25-27 St. Vincent's Hospital, 28-30

### T

Tennessee, University of College of Veterinary Medicine, 31

### W

Warshaw, Myron M., 16

### X

X-ray spectrometer, 28-30

### APPENDIX A

### EDUCATION\_\_\_\_\_

A group of outstanding workers combine their efforts to list career...

ALBERT L. CHANEY

Albert Chaney Chemical Laboratories,

Glendale, Calif.

HUGH J. McDONALD
Loyola University, Chicago, Ill.

SAMUEL NATELSON Rockford Memorial Hospital, Rockford, Ill.

ARNOLD E. OSTERBERG
Abbott Laboratories, Chicago, Ill.

JOSEPH I. ROUTH
State University of Iowa,
Iowa City, Iowa

### Opportunities in Clinical Chemistry

CLINICAL chemistry encompasses the study of the fundamental principles of chemistry as applied to an understanding of the functioning of the human organism in health and disease. To some, clinical chemistry seems to be a relatively new offshoot from biological chemistry. Actually, the situation is the reverse. Not only is biochemistry a recent offshoot from clinical chemistry, but organic chemistry as well derived its initial impetus from studies in clinical chemistry. Wöhler and Liebig, in their classical work on urea, were carrying out research on a subject similar to those being studied in the clinical laboratory today. In this country, examination of the earliest volumes of the Journal of Biological Chemistry will reveal that a major portion of the articles published were in clinical chemistry. The nature and scope of clinical chemistry and what constitutes a clinical chemist may be gleaned from the recommended training and activities of the clinical chemist in the different fields of endeavor as described below.

### Undergrad Clinical Chemist Pursues Course Similar to Chem Major

As an undergraduate, courses in chemistry similar to those taken by a major in chemistry should be pursued. These should include as a minimum, courses in inorganic, organic, physical and analytical chemistry, of the quality recommended by the ACS for a B.S. degree in chemistry. Mastery of the

fundamentals of mathematics is essential. In addition to the basic course in calculus, the student should be advised to take a course in differential equations. The liberal use, in modern graduate studies in chemistry, of advanced calculus, and to a lesser extent the concepts of vector analysis, places the student who has not studied these disciplines at a disadvantage. Basic training in college physics is, of course, essential. Additional undergraduate physics courses, which deal at greater length with the study of the underlying principles of electronic circuits, heat, light, electricity, and magnetism will be of inestimable value not only for graduate study but in the subsequent daily practice of clinical chemistry. It is advisable to take a course in zoology and in bacteriology in addition to the introductory biology courses. The knowledge gained from such courses will not only add materially to an understanding of biochemistry courses taken in the graduate school but will also permit a more intelligent approach to the problems which will be faced when practicing clinical chemistry, whether they be in the hospital, in medical school, or in industry.

An acquaintance with Latin, and a reading knowledge of German and French or Spanish is highly desirable. It is necessary that sufficient course work in English composition and speech be included to train the chemist to express his thoughts accurately and effectively, both orally and in written

reports. Cultural courses, such as history, philosophy, music, and art, will help to broaden the interests of the student.

The graduate study of the clinical chemist should include graduate courses in advanced physical, organic, and analytical chemistry. To these must be added, for the clinical chemist, an advanced course in general biochemistry and in mammalian physiology. Additional work in enzyme chemistry and in the practical application of radio tracer techniques is essential. Optional courses, in line with the interests of the student, may include chemical thermodynamics, qualitative organic analysis, theory of solutions, intermediary metabolism, pharmacology, physical organic chemistry, and chemistry of products. These optional natural studies will, of course, depend to some extent upon the availability of these courses in the school and on the particular field which the student chooses for his major interest.

### Clinical Chemist Should Attain Ph.D or D.Sc.

The training for positions of responsibility in the field of clinical chemistry should be at the level of the graduate school and the attainment of a Ph.D. or D.Sc. degree should be the "norm" for those preparing to make clinical chemistry their life work. It is felt that, at present, the best environment in which graduate training may be pur-

Albert L. Chaney is director of the Albert L. Chaney Chemical Laboratories, Glendale, Calif. His schooling was received at Washington Missionary College and University of Minnesota. Hugh J. McDonald, professor of biochemistry and chairman of the department at the Stritch school of medicine at Loyola, is president of the American Association of Clinical Chemists for 1953-54. His undergraduate work was done at Queen's and McGill, his graduate work at Carnegie Tech. Samuel Natelson, head of the department of biochemistry at Rockford Memorial Hospital, Rockford, Ill., is an alumnus of CCNY and NYU. Arnold Erwin Osterberg from Universities of Washington and Minnesota, is associate in clinical investigation at Abbott Laboratories, North Chicago. Joseph I. Routh. Purdue and Michigan, is professor of biochemistry and in charge of clinical biochemistry lab at State University of Iowa.

sued is that of a biochemistry department, operating within the framework of a medical school. The medical school, in turn, should form an integral part of a university which supports a graduate science program. The availability of certain medical courses and clinics makes this set-up a desirable one.

The problem chosen for the research project required of the doctorate student will obviously vary widely with the interest of the student, the faculty of the graduate school, and the available equipment. However, while the research should be of a fundamental nature it should also, in its ultimate goal, be related to some problem in clinical chemistry. The same high standards required of the doctorate for any other specialized field should be applied in evaluating the doctorate thesis of the student in clinical chemistry.

Postdoctorate study and research with a leader in the field of clinical chemistry, preferably in an environment which places the student in intimate contact with problems of the analytical clinical laboratory, is desirable. The recommended location would be the analytical laboratory of a large modern hospital. The clinical chemist who completes a year of internship in such an environment and who later as sumes a position of responsibility in clinical chemistry will be prepared much better to handle the practical problems which will confront him.

### Clinical Chemist Can Link Science and Medicine

To the medical school and the university graduate school fall the main responsibility for training the clinical chemists who will man the hospital, the industrial, and the private laboratories of the future. In the long run the outward dissemination of ideas from the university and medical school training centers will be achieved largely by the outward migration of the students themselves. If properly trained they will carry with them, besides the appropriate technical skills, some resid-

uum of the background and the atmosphere in which scientific discoveries and advancements are made.


The increasing importance of chemistry in the practice of medicine is evidenced in many ways, yet is not always recognized by the chemist himself. Preoccupied as he is by the more traditional problems in his own sphere of research, he has too frequently failed to grasp the role which his science can play in medicine and to detect the changing attitude on the part of the younger group of practicing physicians who are both genuinely interested in. and receptive to, a better understanding of chemistry. As a consequence, the integration of chemistry with medicine has, until recently, reverted largely to his clinical colleagues, whose understanding of the subject often leaves much to be desired. This developing void in the educational personnel of the medical school and associated hos-

pitals has created a need for chemists who have been educated in the chemical problems which face the clinician They can bridge the gap between the investigative scientist and the medical profession and can thus integrate and correlate our science with medicine. In addition, there rests with this group much of the responsibility to train. largely at the graduate school level. still other young men in this particular area of chemistry to fill the needs of the future. It is this latter aspect of such a position that differentiates it from the work of the clinical chemist in the hospital and in industry, and from the clinical chemist who manages his own laboratory.

So much has been said about poor salaries for college teachers in general that some young people do not consider entering the teaching profession for that reason. Actually, the situation in most of the universities is very much improved over what it was five years ago. There is still a differential in salaries between industry and teaching, and probably, there always will be. Because of the other sometimes intangible rewards afforded the college teacher. many persons with the necessary qualifications for a college position who work in industry would elect to work in the university if the monetary rewards were the same.

Probably the greatest reward afforded the university professor, in general, comes through watching young minds develop and in knowing that he has had some part in this creative proc-

Laboratory technique of extracting drug from cohoba seed at National Heart Institute



ess. This satisfaction is particularly keen when a man watches his own graduate students develop inquiring minds and become independent investigators. The daily associations with the fine group of young men and women, so carefully screened and selected, who make up the student body in a modern medical school and in the graduate divisions of the basic sciences, is a stimulating experience. The freedom to vary one's working time, within limits, and to select for oneself the research problems on which he will work, are important advantages of a university position in general. The system of tenure, under which a person may grow into a permanent appointment is seldom matched outside the university. In addition to these attractive aspects of a career in teaching and research, there are some other advantages to academic life which are not unimportant. The vacation periods are usually longer than those for employees in industry or government and therefore permit the spending of several weeks or months in other centers of learning at home or abroad, or in pleasant interchanges of scientific views in one of the several conference centers, exemplified by Wood's Hole Labs.

### Benefits for Chemists Working in Medical Schools

The chemist in the medical school set up generally enjoys, rank for rank, a remuneration greater than that of his colleagues in the arts and science college of the university. In addition to this, he is usually called on to a lesser extent to give courses in the evening school division or the summer school of the university. All this means that he has more uninterrupted time to follow up his self-education and research.

The research-minded chemist in the university and medical school finds it not too difficult to interest such organizations, as the United States Public Health Institute, the American Heart and Cancer Associations, and the various research foundations to support his research projects, if they have worthwhile inherent merit. Research projects in clinical chemistry are often more readily supported by the public because of their obvious relationship to the public welfare.

It would appear inevitable that a course in clinical chemistry or applied clinical chemistry will be added to the medical school curriculum. The basic course in biochemistry, as offered now, does not satisfy the minimum needs of the medical school graduate who needs to apply the principles of clinical chemistry to the diagnosis and treatment of disease. If this comes about, a position

in clinical chemistry of professorial rank will be created in the medical school, probably as an integral part of the department of biochemistry. This will serve to increase further the demand for the services of well trained clinical chemists.

### Advantages of Clinical Chemist Working in Hospitals

The duties of the hospital clinical chemist may be summarized as follows: 1. To supervise an efficient analytical laboratory, and to maintain high standards of accuracy; 2. To act as consultant to the medical staff in interpreting the data obtained in the analytical laboratory and in applying the principles of clinical chemistry, in general, to the diagnosis and treatment of disease; 3. To supervise and carry out research projects designed to study the nature of the disease process in man so that these findings may be applied to the development of better methods for diagnosis and treatment of disease; 4. To keep abreast of current events in the world of science and to act as a center of scientific interest in the hospital. This includes participation in the educational program of the hospital staff.

It is apparent from the above, that the activities of different hospital chemists will have points of similarity and points of difference. All clinical chemists in hospitals must maintain an efficient routine laboratory. All hospital clinical chemists, of the calibre which we are discussing, act as consultants to the medical staff in the interpretation of the data. However, when it comes to research, there are and will be as many different types of activity as there are chemists. One leading hospital clinical chemist has spent a lifetime studying the mechanism of calcification of bones and teeth. Others specialize in some phase of protein, carbohydrate, or lipid metabolism. Electrolytes, hormones, vitamins, amino acids, methodology, and instrumentation are also subjects of study. In other words, research in clinical chemistry in the hospital is as broad as the clinical chemist wishes to make it, as long as he keeps in mind that the ultimate goal is an understanding of normal function and the disease process in man.

The hospital is unique and distinct from the university or industrial laboratory in that the patients with various diseases are available for study. This situation sets up a series of challenging problems from which the clinical chemist may choose and pursue those problems which are of greatest interest to him and for which he is best trained.

There are 6441 hospitals in the United States. Of these, 1360 have

more than 200 beds. (J.A.M.A.:149, 150, 1952). In the light of the experience of the authors, it is safe to say that a hospital with more than 200 beds needs the services of a full-time, well-trained chemist. Some of the larger hospitals employ more than one well-trained clinical chemist. While no figures are available as to the exact number of well trained clinical chemists employed in hospitals, it is possible to estimate with a fair degree of accuracy a number which is not exceeded.

The membership file of the American Association of Clinical Chemists lists approximatey 300 members whose qualifications would meet the requirement of the type of chemist under discussion (doctorate or its equivalent). Of these, approximately 200 are employed within the hospital environment. Assuming that half that number are not members of the American Association of Clinical Chemists, one can probably say that there are less than 300 well-trained, clinical chemists in the U.S. A. employed full time in hospital laboratories. This figure is in line with the number (approximately 230) of clinical chemists recently certified by the newly organized American Board of Clinical Chemistry (CHEM. & Eng. News 31, 3203, 1953), although not all of these are employed in hospitals. Taking the figure of 1360 hospitals, with 200 or more beds. one can readily see that there are at least 1000 such positions to be filled.

### More Clinical Chemists Needed in Hospitals

An approach may be made to this statistical problem in another way. There are in excess of 1700 pathologists in the U. S. Assuming that the hospital or group of hospitals large enough to require the services of a pathologist should also require the services of a well trained clinical chemist, one again comes up with an excess of 1000 vacancies in this field.

In nonsupervisory positions, which require a training equivalent to that of a B.S. with a chemistry major, the more completely equipped hospitals, other than chronic disease hospitals, usually employ approximately one such clinical chemical assistant or chemical technician for every 100 beds. While in most cases at the present time these positions are not being held by people with adequate training, this is not the desire of the institution but a result of the shortage of adequately trained chemical technicians. There is in excess of 1.5 million hospital beds in the U. S. of which 0.5 million are in the so-called general hospital group. It is

apparent that in the near future the hospital will be a serious competitor to industry for the services of the undergraduate chemistry major as well as for the clinical chemist with graduate training.

If there is an excess of 1000 vacancies in hospitals, today, for well-trained clinical chemists the question may rightfully be asked, "Why don't we see the agencies and want ads swamped with this demand?"

If one were to approach many of the smaller hospitals (200 beds), one would receive the reply that "we do not see the need for a highly trained chemist." These hospitals are in a position somewhat similar to that of the various branches of the chemical industry until comparatively recentimes. The smaller dye, paint, and textile companies employed chemists only moderately trained in chemistry, but who were experts in the formulation of the product. In recent years these in dustries have come to realize that in order to compete in the open market they must bring in well trained chemists to keep up with the rapid changes in their industry.

A similar development is taking place in the hospital. Where less than twenty years ago the repertoire of the chemistry laboratory consisted of a few chemical determinations, such as sugar and urea, the activities have been so extended that a modern hospital laboratory is called upon for more than a hundred different types of analyses. The instrument makers will attest to the fact that a large proportion of their spectrophotometers, flame photometers.

### Hospitals have over 1000 vacancies today for well-trained clinical chemists

electrophoresis apparatus, polarographs, ultracentrifuges, pH meters, and Geiger counters are finding their way into hospital laboratories. The younger physicians graduating from the modern medical schools, and many of the older physicians, are demanding the services of a modern chemistry department in the hospital. The journals are constantly reporting on the inroads modern chemistry is making on the mortality statistics in hospitals. This is especially true of the journals in pediatrics and internal medicine. Surgeons are learning to depend on chemical analysis for pre- and post-operative care. In the past, while surgical technique would be excellent, and aseptic technique would be maintained, the chemical balance in the body could not be rationally maintained because of a lack of bio chemical data. Much of this needec data is now rapidly supplied by the modern clinical chemistry laboratory. For these reasons, the employment of well-trained clinical chemists by hospitals is rapidly accelerating, although the process is slowed down by the present shortage of properly trained clinical chemists.

### Clinical Chemists Hold Their Own Financially

How does the earning capacity or the clinical chemist compare with that of chemists engaged in other fields of endeavor? In order to answer this question one must first understand the various methods by which hospitals employ their laboratory staff. In the large hospitals, particularly in the metropolitan areas, and in the university hospitals, the chemistry department usually exists as an independent unit. There may be a laboratory director but even in these cases the chemist is essentially independent in running his department. His salary is determined by the administration.

In the smaller hospitals and in the smaller communities the clinical laboratory which includes chemistry bacteriology, and hematology is most often run by the pathologist who by various formulae, shares with the hospital the expenses and income. He then employs the chemist and the chemist is directly responsible to him for salary schedule.

A few clinical chemists act as consultants to two or more hospitals thus deriving their income from more than one source. This practice is usually carried out by the smaller hospitals who desire high standards of chemical work but whose bed capacity does not warrant the full time employment of a well trained clinical chemist.

Of interest to one choosing a particular profession is the earning capacity that he may attain when he has reached maturity in the field, and how that value compares with the earning capacity he may attain in closely allied professions. Since statistics were not available for the country as a whole, a private survey was conducted by one of the authors (Natelson) encompassing two large metropolitan areas. The total number of clinical chemists studied was 17, with ages ranging from 35 to 54. All but two of this group had the doctorate degree and these two had the M. S. degree with more than 10 years of experience. All were engaged in a supervisory capacity in the clinical laboratories of hospitals. Since the number studied represents only a small percentage of the mature clinical chemists engaged in hospital work, the conclusions drawn therefrom must be tempered with this consideration in mind. Salaries in this group ranged from \$8000 to \$17,000 per annum, with an average salary of \$10,200.

In order to compare these figures with the earning capacity of mature chemists and chemical engineers, reference is made to the article of R. G.





Gibbs, (C&EN, 30, 2784, 1952). The mean values of the earnings of chemists in 1952 ranged from \$6500 per annum in the 35 to 39 year age group to \$7800 for the 50 to 54 year age group. For chemical engineers, the mean for the 35 to 39 year age group was \$7300 and the mean for the 50 to 54 year age group was \$11,000. The mean values tor chemists and chemical engineers for over-all 35 to 54 year age group is not given in article by Gibbs and cannot be estimated from this article since number in each group is not given.

The difference between salaries of chemists and chemical engineers is attributed largely to the fact that a higher percentage of chemists are employed in academic institutions. The percentage increase in earnings in 1953 over 1952 is of the order of 3 to 8% for starting salaries as reported in C&EN, 31, 3058 (1953). It is therefore assumed, probably without serious error, that the 1952 figures for salaries of mature chemists and chemical engineers are of the same order as the 1953 figures within the same age brackets. In comparing the figures of Gibbs with that observed in our study one must bear in mind that our group consisted almost wholly of chemists with the Ph.D. degree, while the figures of Gibbs include all chemists regardless of whether or not they had graduate training.

While a quantitative comparison is not feasible from the data above, the data do seem to indicate qualitatively that the earning capacity of the mature clinical chemist in the hospital is in the range of those chemists, of comparable age and experience, employed in industry, although it must be granted that the income of individual chemists in industry may rise.

For the present, the hospital laboratory, of necessity, will continue to draw from doctorate graduates in the various branches of chemistry, who supplement their basic academic training by on-the-job training. In the future, it is hoped, that more universities, preferably those encompassing a medical school and university hospital, will offer training with high standards in chemistry, leading to the doctorate degree with a major in clinical chemistry.

At the present time, the individual who has attained or will attain in the near future, the doctorate degree in physical, organic, or biochemistry and who is interested in entering this field may very well do so by spending a suitable time in apprenticeship in a well-run clinical laboratory in one of the larger institutions. Because of the serious responsibilities thrust on the clinical chemist, who is entrusted with

the administration of the hospital chemical laboratory, it would be a grave error on his part and an injustice to the hospital, himself, and the chemical profession to accept a position in a hospital in a supervisory capacity simply because it is offered to him. Hospital administrators, sometimes, are not sufficiently familiar with the various branches of chemistry.

A career as a chemist in a modern hospital clinical laboratory offers opportunities which should be seriously explored by the student in chemistry whose interests lean toward the biochemical areas of the science. In the hospital laboratory, chemistry is practiced in an academic-like environment, on a professional level. Intimate contact with scientists in the related fields of microbiology, physiology, medicine, and pathology is afforded. Scientific meetings held frequently within the hospital itself, by different groups, are a constant stimulus which help to broaden chemists' scientific outlook.

### Clinical Evaluation Valuable In Pharmaceutical Industry

It seems axiomatic that training, experience, and interest in clinical chemistry provide a most valuable foundation for entering any of the several facets of the pharmaceutical industry. The variable interests of the clinical chemist will determine which facet is most desired as a specialty. These would include, from the laboratory standpoint, control, development, production, and research. However, the conduct of clinical investigative studies and professional relationships.

While research in the pharmaceutical industry may not employ techniques of clinical chemistry to any great extent except perhaps in relation to pharmacological studies, a knowledge of these techniques and their clinic import and interpretation prove of value in consultation and direction of research. Obviously the ultimate goal of applied research in the pharmaceutical industry is the development of sound pharmaceutical products for clinical use. This involves the sequence of preparation, pharmacology, clinical evaluation, and marketing.

We may consider these phases in order, in relation to the training and interest of the clinical chemist:

Preparation. This involves research, development, production and control. All of these divisions utilize the knowledge and techniques familiar to the clinical chemist. This is particularly true of biochemical information so necessary in the isolation, purification, production and establishment of the function of biologicals.

Pharmacology. It is obvious that many problems in biochemistry arise during the pharmacological and toxicological evaluations of new pharmaceutical developments. Clinical chemical techniques are adapted and employed, and a background for interpretation of results lies in the sphere of experience of the clinical chemist.

Clinical Evaluation. In this sphere of activity the talents of the clinical chemist function admirably. Hospital and clinical laboratory association with the medical profession develop an acquaintanceship and knowledge of the various clinical problems of interest in many institutions. This information is extremely useful at the time of placement of newly developed products which are ready for clinical trial. The correlation of laboratory and clinical findings is markedly facilitated. Also it has been observed that publications of clinical chemists which so often appear in medical journals are more familiar to members of the medical profession leading to a closer scientific integration of the two groups. While this value may seem intangible, it is borne out by the fact and is a distinct asset to departments concerned with clinical investigation in the pharmaceutical industry.

An important function in the pharmaceutical industry, whose true value may be intangible, involves professional relationships, by correspondence and instruction of sales and advertising personnel as to the nature and therapeutic recommendations of new therapeutic and diagnostic agents. Practical experience and familiarity with the literature, such as qualified clinical chemists possess, facilitate fulfillment of this facet of the pharmaceutical industry. With the present complexity of therapeutic developments, including radioactive isotopes, the experienced and well trained clinical chemist can find many opportunities for a successful outlet for his talents in the pharmaceutical industry.

### Clinical Laboratories Need Better Lab Techniques, Equipment

The small clinical laboratory, whether operated as part of a small hospital or as a private enterprise serving a group of physicians, must cover the whole range of routine laboratory tests, some of which are outside the scope of clinical chemistry. The personnel of such laboratories is generally restricted to one or two technically trained individuals and their chemical training and experience are often quite limited.

The extension of the range of medical service, especially in the larger hospitals and medical centers, however, emphasizes the need for a greater range of laboratory techniques, particularly in clinical chemistry. The use of these techniques, often originating in research centers, tends to be in demand by all members of the medical profession, and is not restricted to a few large and well-equipped institutions. There is, accordingly, a place under present conditions for a different type of laboratory, namely, one which can provide for those facilities which are not available in the average clinical laboratory.

The small laboratory usually is not able to provide these services, because their infrequency does not make them economically feasible, because the equipment required is too expensive and intricate, or because the technique itself may be of too exacting a nature

for the technical training of the laboratory personnel. The usefulness of a more specialized laboratory seems to be particularly striking in the field of clinical chemistry because of the rapidly increasing number and usefulness of chemical diagnostic tests.

The relationship of such a laboratory to other clinical and hospital laboratories is similar to that of the medical specialist to the general practitioner. Of necessity, the specialized laboratory requires more adequately trained personnel in order that its services will be competently performed, and its director should be one with a thorough training, both in the methodology of the tests themselves and in their biochemical implications. The recent trend in standardization and improved precision for routine clinical chemistry tests represents another opportunity for the clinical chemist to offer a service to the smaller hospital and other clinical laboratories whose technical facilities are such that some degree of supervision and assistance is needed.

The opportunities for clinical chemists in this field are, accordingly, comparable with those in large hospitals and medical teaching centers, offering full-time employment for those with advance degrees in this specialty. Such laboratories are of necessity equipped for research activities, either spontaneous or sponsored in origin. In addition, because of their business character, there is the incentive to improve and simplify special laboratory tests so that their cost may be brought within the economic range of the average patient. There seems to be ample evidence that such specialized laboratories and their personnel fulfill a definite need in the medical economic sphere, and it is anticipated that a considerable growth in this field of activity will occur in the near future.

### APPENDIX B

## Techniques of Clinical Chemistry

THIRD EDITION

131

## SAMUEL NATELSON, Sc.M., Ph.D.

Director, Department of Biochemistry Michael Resse Hospital and Medical Contra Chicago, Illinais



CHARLES C THOMAS · PUBLISHER Springfield · Himois · U.S.A.

Published and Distributed Throughout the World by

CHARLES C THOMAS · PUBLISHER

BANNERSTONE HOUSE

901-327 East Lawyence Avenue, Springfield, Illinois, U.S.A. NATCHEZ PLANYATION HOUSE

735 North Atlantic Boulevard, Fort Lauderdale, Florida, U.S.A.

This book is protected by copyright. No part of it may be reproduced in any manner without written permission from the publisher.

(c) 1957, 1961 and 1957, b) CHARLES C THOMAS - PUBLISHER Library of Congress Catalog Card Number: 79-126-487

First Edition, 1957 Second Edition, 1961 Second Edition, Second Printing, 1963 Third Edition, 1971 With THOMAS BOOKS energy attention is given to all details of manifacturing and design. It is the Publisher's desire to present banks that are satisfactory as to their physical qualities and artistic possibilities and appropriate for their particular use. THOMAS BOOKS will be true to those laws and appropriate that assure a good name and good will.

Printed in the United States of America

### FOREWORD

I serthmere of 1950, at the convention of the American Chemical Society held in Chicago, a demonstration was held, by the author, of procedures in routine use at the Rockford Memorial Hospital for the analysis of capillary blood. Methods of analysis for twenty-four constituents of blood, of interest in the diagnosis and treatment of disease in the human, were demonstrated. A mimeographed brochure entitled "Ultra-micro Methods in Clinical Chemistry" outlining these procedures was distributed. Subsequently more than one thousand requests were received through the mail for copies of this brochure.

premature infant and newborn, were exhibited at the convention of this convention a printed booklet entitled Correlation of Clinical and cluded detailed directions for carrying out the chemical procedures stituents of blood necessary for the evaluation of the water and primarily in laboratory work, approximately one third of the copies The findings of a later study, applying these procedures to the the American Medical Association in Chicago in June of 1952. At Grawford and F. A. Munsey, was distributed. This booklet innecessary for obtaining blood electrolyte levels and other con-Chemical Observations in the Immature Infant, by S. Natelson, W. L. electrolyte balance in the infant and his requirements for fluids. plasma or blood. Two thousand of these booklets were distributed at the convention and in answer to requests by mail. This necessitated a reprinting of the booklet and ten thousand additional copies were distributed within the next year all over the world. While many of these requests came from physicians not interested went directly to individuals in charge of or working in laboratories of all descriptions.

In October of 1955, at a meeting of the American Academy of Pediatrics, an exhibit entitled "Ultra-micro Techniques in the Pediatric Laboratory" was held by the author, and a mimeographed brochure of approximately thirty procedures was distributed. In addition to one thousand copies distributed at the meeting, over

one thousand letters requesting this literature were received. It is apparent that a manual of practical micro-procedures for the clinical laboratory would serve a useful purpose.

The format of this book is partly based upon that of the appendix of Correlation of Clinical and Chemical Observations in the Immature Infant.

# PREFACE TO THE THIRD EDITION

AT THE time the First Edition of this book appeared, micro-techniques were not in general use in the routine laboratory of clinical chemistry.

This book served the purpose, at that time, of a sourcebook for those who were not familiar with these procedures. Since that time, the general trend has been to the use of smaller initial samples, and microtechniques are in general use. Newer analytical instruments are now, usually, designed to utilize microsamples.

With the advent of generalized automation, this trend was at first reversed. Larger samples were necessarily employed because of the design of these instruments. Recently, the trend to smaller samples has been renewed. The newer automatic instruments aim toward the use of smaller samples. The tendency is again toward the utilization of a small initial sample for the assay of a multiplicity of components.

This book was last revised in 1961 and reprinted in 1963. Since that time major developments have taken place which require that the text be revised extensively. The physician is increasing his reliance on the routine laboratory as an aid in diagnosis and treatment. For this reason, procedures for a myriad of new serum components have been required. An increased volume of samples with the older procedures has caused the introduction of a complex of newer instrumentation.

For the above reasons, revision of the text required inclusion of many newer procedures which are now required of the routine laboratory. An extension of the discussion of both the analytical chemical background and interpretation of the data was required. In addition, discussion of the newer instrumentation was necessary.

Revision of this text is time consuming in that the principle was applied that every procedure had to be checked and modified to be practicable for the routine laboratory. In addition, the procedure had to be employed on a routine basis in the author's laboratory for a sufficient time to iron out any difficulties. Commercial instru-

Approximately forty newer procedures have been added. These include several which have been developed in the author's laboratory but never published, such as the method for librium, triglycrides and cystine determination. The text now contains almost all the tests the routine laboratory of clinical chemistry is called upon to perform at the present writing.

The format which has been successful in the past is followed. The procedure is described in a minimum of words. This is followed by procedure notes which guide the operator around certain difficulties which may be encountered. In addition, the values found in health and in the disease state are listed in the procedure notes. The principle of the methodology is also described. Finally, references are given to other procedures which may be used. The references are not inclusive but are selected as representative of the practical techniques employed.

Revision required that sixty figures be added, a few of which are replacements for obsolete older figures. Thirteen tables have also been added

SAMUEL NATELSON

## ACKNOWLEDGMENTS

The author is indebted to Mr. Morris Natelson for supplying the funds necessary for developing and testing the procedures described herein.

The author also wishes to acknowledge the efforts of Dr. Peter Haux in helping to develop and improve the procedures.

Ż

## CONTENTS

l'oreword
Preface to the Third Edition.
Section I
Introduction to
Microprocedures and Instrumentation
Contiguts.
Section II
Chemical Procedures
CANTENTS.
Section III
Instrumentation and Analytical Principles
Contents
Name Index92
Subject Index.

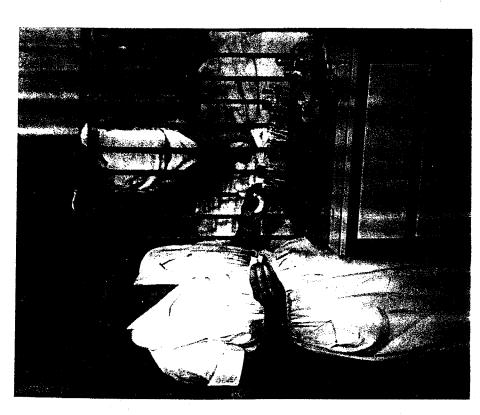


Figure 1. Tray assembly for obtaining blood from heel, ear, or fingertip. The Hemolet, or Bard-Parker blade, is used to prick the heel. The collecting tubes on the tray are lined with heparin.

## SECTION I INTRODUCTION TO MICROPROCEDURES AND INSTRUMENTATION

The Need for Microprocedures in the Clinical Laboratory	10
Macro-, Micro- and Ultranicro-	0
Principles Commonly Used in Microchemistry.	<u>:</u>
Techniques Basic to Microanalysis	
Volume Adjustment	L."
Minimizing Transfers	: 42
Substance as Standard.	
Washout Pipets.	î <u>=</u>
Microburets	. 63
Colorimetry	; c
Diffusion Assembly	0
Ultramicrogasometric Devices.	÷ 5
Emission Spectra	1 20
Fluorescence	
Atomic Absorption	7 6
Paper Chromatography, Gas Chromatography and Paper Electro-	S
	3.5
Substance as Catalyst	7. 5
Choice of Instrumentation	<del>,</del> ;
Units of Measurement Used in Microanalysis	7 1
Volume	9 :
Weight	
Wavelength	2 32
(Amcentration)	: :
Equivalent Weights	3 22
Molar and Formal Solutions	, <sub>2</sub>
Expressing Gas Concentrations.	5
Normality of Oxidizing and Reducing Reagents.	7.00
Concentrations Used in Estimating Colligative Properties	. =
Concent	<u> 4</u> .
Enzyme Units	37
lonic Strength	æ.
Recommendations of the International Union of Pure and Applied	
Chemistry	94

## Techniques of Clinical Chemistry

				Page
Volumetric Measurement Ultramicropipets without Automatic Stop Ultramicropipets with Automatic Stop Combined Pipet and Reaction Chamber Precision and Accuracy Attainable with Ultramicropipets Cleaning the Ultramicropipet Ultramicrobanets. The Capillary Buret Obsplacement Microbanets Peferences The Analytical Balance The Analytical Balance The Microbalance The Fortional Balance The Fortional Balance The Fortional Balance	Measuring the Sample.			
Ultramicropipets without Automatic Stop. Ultramicropipets with Automatic Stop. Combined Pipet and Reaction Chamber. Prevision and Accuracy Attainable with Ultramicropipets. Gleaning the Ultramicropipet Ultramicroburets. Displacement Microburets.  References. Irle Capillary Barec. Displacement Microburets.  References. Irle Microbalance. Irle Microbalance. Irle Electrobalance. Une Electrobalance.				
Irramicrophpets with Automatic Stop.  ombined Pipet and Reaction Chamber.  evision and Accuracy Attainable with Ultramicropipets  caning the Ultramicropipet  tramicrobarets.  re Capillary Buret.  ferences.  ling the Sample.  c Analytical Balance  e Microbalance.  e Electrobalance.  e Electrobalance.  e Electrobalance.	framicropipets without Automatic Stop.			
ombined Pipet and Reaction Chamber.  crision and Accuracy Attainable with Ultramicropipets.  caning the Ultramicropipet tramicroburers.  c Capillary Buret.  splacement Microburets.  ferences.  Imig the Sample.  c Microbalance.  c Microbalance.  c Electrobalance.  de Electrobalance.	tranicropipets with Automatic Stop.			:
Precision and Accuracy Attainable with Ultramicropipets Cleaning the Ultramicropipet Ultramicrobarets.  The Capillary Buret Displacement Microbarets.  References.  References.  The Nandytical Balance The Microbalance.  The Electrobalance.  The Electrobalance.  The Electrobalance.	unbined Pipet and Reaction Chamber		:	:
Cleaning the Ultranscropiper Ultranscrobarets.  Ultranscrobarets.  Displacement Microbarets.  References.  Ply Analytical Balance The Torsion Balance The Tersion Balance Clie Electrobalance.	existon and Accuracy Attainable with 11	istorojenea,		:
Calculation are estimated paper.  The Capillary Buret.  Displacement Microburets.  References.  Proceeding the Sample.  The Analytical Balance.  The Microbalance.  The Torsion Balance.  The Electrobalance.  Output Sammler-Minter.	convince the History	domen	 	:
liramicroburets.  The Capillary Buret.  Splacement Microburets.  Ferences.  Ging the Sample.  The Microbalance.  Torsion Balance.  Electrobalance.  Electrobalance.  The Microbalance.  The Microbalance.  The Microbalance.	county are consumenable			:
The Capillary Buret.  Displacement Microburets.  References.  Figure 3 Balance The Analytical Balance The Microbalance.  The Tension Balance.  The Electrobalance.  The Electrobalance.	hanneroburets.			
Displacement Microburets. References. Weighing the Sample. The Analytical Balance. The Microbalance. The Tension Balance. The Electrohalance.	ne Capillary Buret			:
ferences.  Jung the Sample.  re Analytical Balance  re Microbalance.  re Torsion Balance.  e Electrobalance.	splacement Microbinets			
duing the Sample				
dring the Sample or Analytical Balance to Microbalance or Torsion Balance te Electrobalance matic Samples Blutes			 	
or Analytical Balance or Microbalance. or Torsion Balance. te Electrobalance.	:			
ie Microbalance.  e Torsion Balance.  e Electrobalance.  matic Samules-Milotee				
e Terrion Balance e Electrobalance	:			
e Electrobalance				
matic Samuler-Diluter				
	matic Sampler-Diluter.			

# THE NEED FOR MICROPROCEDURES IN THE CLINICAL LABORATORY

THE PRIMARY Stimulus for the development of methods using smaller samples of blood came from an *improved understanding* of the significance of the levels of numerous components of blood in the diagnosts and treatment of disease.

With few exceptions, as late as 1930, most hospital laboratories limited the number of determinations to be done on a sample brought to the laboratory, to one or two components. Thus 5 to 10 ml of blood was delivered to the laboratory for a sugar determination or an NPN estimation, rarely for more than two determinations on any one sample.

As the significance of the interrelationships of the various components were better understood, it became apparent that the level of as many as ten or twenty components needed to be known before an evaluation of the condition could be made so as to translate the values obtained in terms of diagnosis and treatment. For example, in the past, to evaluate the electrolyte balance in dehydration one would analyze for CO<sub>2</sub> or chloride or both. Today it is clear that these two values alone are inadequate to evaluate the patient's condition. Thus the minimum demand today would be for a sodium, potassium, chloride, CO<sub>2</sub>, pH, hematocrit value, protein and urea levels on the same sample.

It is now apparent that one cannot predict with safety the level of any particular constituent of the blood from the knowledge of any other constituent. This can be seen from Table I, where selected cases of diabetes, dehydration and salicylism are compared.

Note that one cannot predict the pH from the CO<sub>2</sub> content, nor the sodium or potassium from the chloride level, etc. Note also that in severely dehydrated infants, even the hematocrit value may not be predicted from the clinical condition of the patient.

In the past NPN and urea levels were used alternatively to indicate nitrogen retention. Much more can be gained in the very of diagnosis and prognosis if both determinations are carried out

COMPARISON OF PERTINENT DATA ON THE COMPOSITION OF THE PLASMA AND BLOOD IN SELECTED CASES OF DIABETIC COMA, DEHYDRATION ANIFSALICYLISM

Urea N (mg/ftott mf)		21 35		3.55 19 19		15
Sugar (mg Too ml)		760		95.00		* 3
Hema tocrit		5.5		28 28 55		= 7:
Protein (gm/100 md)		v. x.	ants	- 0 m		16 W
K conf.q / liter)	Сопп	V. +	Obvious Dehydration in infants	7 0 5 7 0 5	Salicylate Intoxication	₹ 0 ₹ 4
Na (mEq liter)	Diabetic Conn	\$5 E	, Dehydia	<u> </u>	icylate In	£. %
Cl mthg liter)		11.2	Obvious	202	Sal	S &
114		85.75		7.04 7.28 7.28		5 01 2
Conton		20.02		23.5 18.0 5.7		5 <u>6</u>
Patient		Case S		0.00 0.00 0.00 0.00 0.00 0.00 0.00 0.0		Case begander

<sup>\* 1&</sup>lt;br/>otant, safa ylate level 15 mg 100 ml $^{\circ}$  100 ml $^{\circ}$  Adult, self dosing, three months, safa,<br/>Mate level P0 mg, 100 ml $^{\circ}$ 

serially on the blood of the patient. Since urea is made only in the liver, mirrogen retention may result in an elevated NPN but not in a corresponding rise in urea when the liver is damaged. This can be seen from Figures 2 and 3, respectively, where convergence or divergence of urea and NPN levels serve to clucidate the course the disease is taking. Thus both determinations are essential, and one cannot always substitute for the other.

The recognition that impairment of the function of a particular organ may be reflected in changes in blood levels of various constituents has led to the use of multiple tests for evaluating the condition of the organ. When functional changes in the liver are suspected the blood sample may be analyzed for total bilirubin and bilirubin glucuronide, alkaline phosphatase, cephalin flocculation, thymol turbidity, protein, albumin to globulin ratio, prothrombin time, fibrinogen, urea, and cholesterol and esters. Often, on the same blood sample, sugar, amylase, and lipase estimation is made if involvement of the pancreas is suspected. Each of the above tests serves to evaluate a different function of the liver, and each serves to present different evidence to the clinician for evaluation. Similarly, by different batteries of tests, which become more elaborate with



1-

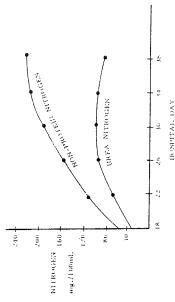


Figure 2. Nonprotein nitrogen and urea nitrogen levels in a patient with terminal nephritis. Note the disparity between NPN and urea levels as liver function deteriments.

improvement in the understanding of disease, the function of other organs may be evaluated.

The understanding that a better interpretation of the significance of the levels of many components of the blood could be made from serum or plasma levels rather than whole blood levels, served to cut approximately in half the sample available for analysis.

The developments discussed above all served to decrease the amount of blood available for any particular determination. The

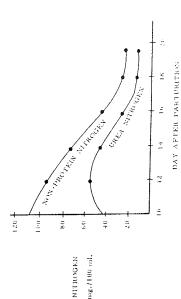


Figure 3. Nonprotein nitrogen and urea nitrogen levels in a patient postpartum to toxemia of pregnancy with resultant lower nephron nephrosis. As normal liver function returns, urea and NPN levels converge. Patient recovered.

amount of blood which can be safely drawn from a patient is obviously limited. The chemist who uses 1 ml of plasma or serum for each test would require 10 ml for ten tests. This would represent approximately 20 ml of whole blood. Since the tests are often done in duplicate, one would have to draw at least 40 ml of blood to do the tests properly. In patients who are in acute electrolyte imbalance, the tests are often repeated within a few hours, before and after treatment and sometimes daily thereafter for many days. Even in adult patients who are acutely ill, this represents an amount of blood which one would hesitate to draw. For small children or infants, amounts of blood even of the order of 10 ml are out of the question, since such volumes are a significant part of the infants

Thus the chemist was forced to modify his methods to the use of smaller quantities of blood. Methods using 0.1 to 0.2 ml of blood, serum or plasma began to appear as micromethods. Since 0.1 to 0.2 ml of blood could be conveniently obtained by pricking the finger or ear, methods of analysis for single components began to be applied in the routine laboratory, especially for sugar estimation.

The next logical step was to extend the system of multiple tests to this 0.1 ml sample obtained by fingerprick so that the level of as many as ten components could be done on this one sample. This was necessary for at least two reasons. First, a need was felt for applying the modern methods of treatment of fluid balance to the infant and the premature, and second, in certain patients, obtaining of blood by vernipuncture presented difficulties. In infants, venous blood has to be obtained from the fenoral, jugular or scalp veins, all of which require the services of a skilled physician. Blood from the heel or fingers can be readily obtained by the technician who is already skilled in the techniques she uses for blood counts.

In many adult patients venipuncture also presents difficulties. In patients receiving intravenous fluids for extended periods of time it is sometimes advantageous to reserve easily accessible veins for administration of fluids and obtain the blood for daily analysis from fingerprick. In cases of extensive burns involving the extremities and requiring intravenous fluid therapy, daily blood samples may be obtained by car prick or prick of almost any unburned surface for analysis. In edematous patients, venipuncture sometimes presents

difficulty. In circulatory collapse there is usually enough circulation to the car lobe to obtain the sample for analysis and not delay for a cut-down to a vein. Further, the laboratory equipped to do microanalysis need rarely fail to report an analysis due to an insufficient quantity of blood having been delivered to the laboratory.

In surveys of large groups, for statistical purposes or for screening purposes, blood from fingertip may be easily collected by relatively unskilled help. It is a simple matter to teach the technique of blood collection from fingertip to a group of nurses, teachers or even high school students to assist in blood collection from large numbers.

It is not intended to convey the impression that drawing of fingertip blood will replace the drawing of blood from the vein. Drawing of the blood from the vein has many advantages and will continue to represent a major portion of the blood coming to the routine laboratory. These microtechniques permit the performance of many more tests on the same sample and require less blood drawn from the vein as discussed above.

The addition of microtechniques to the repertoire of the Jaboratory extends the range of patients who benefit from modern practice of clinical chemistry, and in many cases is the only manner in which the requirements of the physician for a chemical workup is possible on certain patients. These techniques belong to the routine tabmatory and not to a special laboratory set up for the purpose.




Figure 49. Rear view of a rugged high precision sampler-diluter (Rohé Scientific Co. Santa Ana, Calif. 92705), with cover removed. The large and small plunger are made of rhodium plated stainless steel to resist corrosive fluids. The cams run in oil for long life. Expulsion of diluted sample is through small barrel to eject any air bubbles.

barrel is connected to the base of the small plunger. In this way the solution exits through the small plunger. This assures that air bubles in the small plunger are removed. This requires a valve, usually made of two pieces of Teflon facing each other so that rotation of one piece of Teflon guides the flow of liquid. Figure 48 is drawn only for simplicity in understanding the principle of the sampler-dilutor.

### SECTION II CHEMICAL PROCEDURES

Page

The Chemical Procedures.	Ċ
Preface to Chemical Procedures in Correlation of Clinical and Chemical Observations in the Immature Infant by Natelson, S., Crawford, W. L., and Munsey, F. A. Published with cooperation of Rockford Health Department and Illinois Department of Public Health, Bureau of Maternal	æ <u>T</u>
and Child Health (1952).  Rooke on Clinical Otto	:9 ₩
Manufacturers of Microchemical Feminasson	±2,
Drawing of the Sample	3 8
Hematocrit Value	l. 9.
Sampling from the Tube for Analysis	80°
Koutine Determinations in Cases Involving Acute Dehydration from Finger- tin Blood	
Acctone, Acetoacetic Acid, and Hydroxy, Brussie, Acid	go:
(a) By the Conway Diffusion Assembly	± ± ± ± ± ± ± ± ± ± ± ± ± ± ± ± ± ± ±
	110
Aldolace Aldolace	914
Amino Acids (blood)	<u>;</u>
Amino Acids (Urine)	25
8-Amino Levulinic Acid	631
Ammonia in Blood. Serum or Plasma	101
(a) Titrimetric	135
(b) Colorimetric with Nessler's Renorm	135
	135
(d) Iodimetrically.	ت ئ
Amylase	
(a) By Glacose Determination.	1 7
Arginase	<del>::</del>
Argininosuccinate Lyase.	94-1
Arsenic	<u>5</u> .
Ascorbic Acid	13 G
(a) With 2,6 Dichloro-phenol-indophenol.	=======================================
(b) With Dinitrophenyl Hydrazine,	891

1166     1167     1168     1169     1160     1		· •
adjustive.  (Van den Bergh Test). 179  (Plasma Volume.  Altzarinate, in Sectua, Urine and Mills. 198  (Authalein (B.S.P.). 199  (Oxolate, Aridimetrically. 201  (Oxolate, Aridimetrically. 201  (Oxolate, Aridimetrically. 201  (Conway Diffusion Dish. 220  (Conway Diffusion Dish. 227  (Conway Diffusion Dish.	•	Feeal Fat.
and Magnesium (Wet Test)  4 Plasma Valume.  5 Plasma Valume.  5 Plasma Valume.  6 Oxalate. Aridimetrically or Oxidimetrically.  6 Oxalate. Aridimetrically or Oxidimetrically.  6 Plasma Valume.  6 Plasma Valume.  6 Plasma Valume.  6 Plasma Valume.  7 Plasma Valume.		Fibrinogen
4 Plasma Voltume.  5 Plasma Voltume.  5 Plasma Voltume.  6 Plasma Voltume.  6 Plasma Voltume.  7 Plasma Voltume.  8 Plasma Volt		Forminioglulamic Aci
179   189		Galactosemia Screenina
1883   1884   1887   1885		(ilobudin Identification
All Anginesium (By Aromic Absorption), 199   All Anginesium (By Aromic Absorption), 199   Oxalate, Acidimetrically or Oxidimetrically, 201   Oxalate, Acidimetrically or Oxidimetrically, 201   Claimant (Wet Chemical), 208   Claimant (Wet Chemical), 208   Claimant (Wet Chemical), 209   Claimant (Wet Chemical), 200   Claimant (Wet Chemical)		Chicose
and Magnesium (By Atomic Absorption), 190  Alizarinate, in Sevum, Urine and Milk. 201  Coxalate, Acidimetrically or Oxidimetrically, 201  alitative 204  Complete (Marcel) 208  Complete (Marcel) 216  Seval (Wet Chemical) 227  Anhydrase, Juliusian Dish, 227  Anhydrase, 237  Anhydrase, 237  Anhydrase, 237  Annines  annines  (Chosterol Florendation Test 247  Anhydrase, 237  Annines  annines  (Wereardine) 250  (Mercanimetric) 250	hthalein (B.S.P.)	(a) Eolin-Wa
Oxadinate, in Serum, Urine and Milk.   198   Cit		(b) Nelson-Summer
rine and Milk or Oxidimetrically or Oxidimetrically or Coxidimetrically 204 (C1) 208 (C2) 216 (C3) 227 (He He tion) 237 (104 (107) (107) (107) (108) (108) (109) (		(c) With Gluense Oxiv
or Oxidimetrically. 201  204  208  208  216  227  ometric. 232  (continuo) 237  (continuo) 263  (continuo) 263		Glucose-6-Phosphate Del
204 208 208 208 216 220 227 237 Trest 101) 250 101 101 102 103 103 104 105 105 105 106 107 108 108 108 109 109 109 109 109 109 109 109 109 109		Glucuronic Acid (in 11st
2.08 (.1) 2.16 2.16 2.20 2.27 H4  Ounctric 2.37  Test 2.45  The 445  H6  H7  H7  H6  H7  H7  H7  H8  H8  H8  H9  H9  H9  H9  H9  H9  H9		Glutethinide (Daviden)
227 H4 ometric 237 Test 245 H6 tion) 257 Tost 245 H6 tion) 257 Tost 247 Tost 245 H6 Tost 247 Tost 245 H6 Tost 256 Tost 261 Tost 2		Glycoproteins
220 237 237 237 237 245 247 247 247 247 250 250 250 261 263 263 263 263 264 264 265 266 266 266 267 268 288 288 288 288 288 288 288 288 288		(a) Serommender D. D.
227 232 235 237 245 245 247 247 247 247 250 250 250 261 263 263 263 264 270 270 270 270 270 270 270 270 270 270		(b) Scrounicaside By T
237 237 237 245 245 247 247 247 247 247 247 250 250 250 261 261 261 263 263 263 264 264 265 266 260 260 260 260 260 260 260 260 260		(c) Secum Protein Box
23.5 23.7 24.5 44.7 H4 24.7 25.0 11.1 25.1 25.1 11.2 25.1 11.2 25.2 11.2 25.2 11.2 25.3 11.2 25.3 25.3 25.3 25.3 25.3 25.3 25.3 25	Diffusion Dish	Hemoglobin
237 247 247 H4 247 H4 250 11. 250 256 11. 261 12. 261 13.08 288 172 295 172 290 290 290 290 290 290 290 290 290 29		(a) As Oxyhemoglobii
245 247 H4 247 H4 250 11. 256 16. H5 261 H6 H7 H6 H6 H6 H6 H6 H6 H6 H7 H6 H7 H6 H7 H7 H7 H7 H8		(b) As Acid Hematin.
Hitchyde		(c) As Cyanmethemog
247 250 250 250 261 261 261 261 263 267 277 277 277 278 288 486 487 488 488 488 488 488 488 488 488 488	ation Test	Hemoglobin Partition.
250 256 261 261 261 263 265 267 277 277 277 277 278 288 287 288 295 299 299 304 308 319		Hemoglobin, Nature of
257 261 261 263 267 277 279 279 281 386 388 487 486 287 288 295 195 194 1904 308 319 1000 319 11000 319 11000 319		II-Hydroxy Corticoids.
201		Total 17-OH-Corticoster
263 In 10 267 10 275 279 286 287 288 295 295 298 299 299 299 299 299 299 299 299 299		Hydroxy Indole Acetic A
203 203 10 271 275 279 281 286 286 110 287 287 287 287 295 394 308 319 110 124 124 329 329 1111 329 329 1121 329 1121 329 329 1121 329 329 1121 329 1121 329 1121 329 1121 329 1121 329 1121 329 1121 329 1121 329 1121 329 1121 329 1121 329 1121 329 1121 329 1121 329		leterus Index
2077 Io 10 275 279 286 In 286 287 287 287 287 297 297 297 297 297 297 297 297 297 29		Immunoelectrophoresis.
275 279 281 286 286 10 287 287 287 295 299 304 319 329 Laa		lodine (Protein-Bound).
27.9 28.1 286 286 287 287 287 287 295 290 304 319 329 411 329 429 329 429 429 429 429 429 429 429 429 429 4		(a) By Distillation
27.9 286 286 287 287 295 299 304 308 319 319		(b) By Wet Digestion
286 287 287 295 295 299 304 308 319 329	for Anytoidosis	(c) By Dry Ashing.
286 287 287 295 295 299 304 308 319 319		From (Whole Blood and S.
287 287 288 295 299 308 314 319 323		Iron (Serum, Without Die
287 288 295 299 299 308 314 319 323	_	fron-Binding Capacity.
207 295 299 299 308 308 319 319		1/-tvetosteroids in Urine
295 296 308 308 314 319 323		Steroid Fractions of Urine
290 290 308 308 314 319 323		17-Netogenic Meroids.
308 308 314 319 323		Lactic Acid (Enzymatical)
3.19		Lactic Dehydrogenses
319		Lactic Debydrogenase Ism
319		Lead
323		Leucine Amino-Peptidase (
	Fat Absorption Test	Librium (Chlordiazenoxide

Procedures	
Chemical	

	S.
Feeal Far.	Puge
Fibringsen	75
Calminografiante Acid (FIGLC) Urine	
valactosemia Screening Test.	330
Globulin Identification and Quantification (C. M. M.	337
Chicose	345
Folin-Wu	
(b) Nelson-Sumperi Microscomian	350
With Glucose Oxidama B	957
Chrosse 6 Dtt. 18	7 0
Checkac-0-1 nospiiale Debydrogenase	/Ce
Contentionic Acid (in Urine).	305
Glutethimide (Doriden)	306
Glycoproteins	368
(a) Seronucoids By Birned	
(b) Scrounicoids By Teaming Co.	1.5
Permonder Double Carbohydrates	
	Č.
	376
(c) As Cyanmethemoglopin	376
Hemoglobin Partition	376
Hemoglobin Names of	38.
11 Hadamar (1 )	0.88
transparence (conficond).	500
than 17-(717-Controsteroids (Urine and Serum)	
Bydroxy Indole Actic Acid.	393
Jeterus Index.	390
Immunoelectrophoresis	105
Iodine (Protein-Bound)	
(a) By Distillation	tion
(b) By Wet Digestion Without Distillation	bot
(c) By Dry Ashing	7
Iron (Whole Blood and Serum)	Ţ.
Iron (Serum, Without Diemerica.)	4:8
fron-Binding Camerics	422
17-Ketosteroids in Heine	+25
Steroid Fractions of Heine	25.4
17-Keltwienie Standsch	**
actic Acid (Fransactanta)	0.54
active Acid (mid.) managemy)	1.51
orde Dakasa	: <u>1</u>
zazite izenzenogenase	
Lactic Debydrogenase Isoenzymes.	7 7 1
Izead	. +53
ceucine Amino-Peptidase (L.A.P.)	- 455
Ubrium (Chlordiazepoxide).	g.
	101

## Techniques of Clinical Chemistry

	Page
(a) In Serum	465
(b) In Urinc	465
Lipase (Phenyl Laurate Substrate)	469
Lipase (Olive Oil Substrate).	474
Meth	477
Lipid (Chloroform-Acid Extraction)	482
:	486
:	491
Mercury	464
Metanephrines in Urine (Total)	500
d Formaldehyde)	504
Morphine (Urine).	507
Nitrogen (Total and Nonprotein, Total Protein, with Nessler's Reagent)	511
Nitrogen (With Alkaline Phenol Reagent)	514
:	212
Non-Protein Nitrogen (by NaOBr)	523
Oxygen	527
p(X) <sub>2</sub> and p() <sub>2</sub>	536
Pepsin (Gastric Juice)	141
pH (Blood)	544
	544
(b) pH with LL, Instrument	540
Phenolaulphonephthalein (P.S.P.) in Urine	551
Phenothiazines	553
Phenylalanine-PKU (Serum)	557
Acid Phosphatase (Total and Tartrate Inhibited Prostatic)	1961
Phosphatase (Acid and Alkaline) (Bodansky)	306
Alkaline Phosphatase (Phenyl Phosphate Substrate)	570
Phosphate, Inorganic and Organic, in Serum, Urine, and Milk	576
Phosphorus (Total)	580
Porphyrin (Urine)	583
Porphyrius, Chemistry of and Relationship to Porphyrias	589
Pregnandiol (By Gas Chromatography)	296
Pregnantriol Urine (and Pregnandiol By Gas Chromatography)	001
Protein (Total and A/G Ratio, Spinal Fluid)	909
Protein (Spinal Fluid, with Esbach's Reagent)	613
Protein (Spinal Fluid, with Congo Red)	615
Protein Partition by Electrophoresis (serum and plasma)	819
Prothrombin Consumption Test	626
Prothrombin Time	628
Pyruvic Acid	632
(a) with Dinitrophenyl Hydrazine	632
(b) Enzymatically	635
Pyruvate Kinase (Erythrocytes)	633

### Chemical Procedures

83

Sialic Acids (Neurannine Acid, Lactanine Acid)  Sodium and Potassium  Sugar Identification in Urine  (a) By Chemical Means  (b) By Paper Chromatography  Sulfa Drugs (Sulfomanidos)	
Sugar Identification in Urine (a) By Chemical Means (b) By Paper Chromatography sulfa Drugs (Sulfamamidos)	
(b) By Paper Chromatography Mulla Drugs (Sulfamamidae)	
Sulfa Drugs (Sulfanamides)	
i le minimi de la companya de la com	
Sulfate	
Inorganic Total	
Thiamine (Vitanin B,)	
Thucyanate	
bromboplastin Generation Test (TCT)	
fechanism of Blood Coagulation.	
Thymol Turbidity.	
Lotal Base	
Transaninase (SGOT and SGPT)	
Triglycerides	
Frypsin	
Urea	
-	
(b) By Liberation of Annuonia With Urease	
Uric Acid	
obilinogen	
Vitamin A and Carotene	
Vitamin E (Tocopherols).	
Nanthurenic Acid (in Urine)	756
D-Nylose (Blood and Uring)	

# SECTION III INSTRUMENTATION AND ANALYTICAL PRINCIPLES

Ċ.	Physica	Page 769
	(1) Density (2) Surface Tension	769
В.	(5) Osmoue Tressure by Freezing Point Depression.	877
Ü	Evaluating the Test Data	10.7
	(1) Accuracy and Precision.	703
		79.1
		796
	(4) Average Deviation	662
		799
	(7) Obtaining the Standard Deviation of a Method from Analysis of	208
		803
	(8) The t Test for Comparing Averages Obtained on Two Sets of	
		908
	Ĕ,	808
		8 2
	-	81.1
		82.1
	-	828
=	(14) Kelerences	832
:		834
	Absorptivity (Extinction Caefficient)	# # # #
		8355 8185
	Interpreting the Readings on the Coloringter	837
	The Eye Colorimeter.	55.8
	The Standard Carve.	8339
	the Blank Is the Highest Reading	E-12
	Solution of the second	<u> </u>
	Coloring the Wavelength for Keading the Color.	846
	Candillicity in Solutions of Africal Interfering Colors.	847

## Techniques of Clinical Chemistry

	(++) Calorang the Concentration for Most Sensitive Reading on the Colorinefer	0.00
	(12) References.	200 252
٠.		100
	CHIRSTO	855
	(1) Arc Emission Technique	858
		858
		859
	(4) The Plasma Jet	999
	(5) References	867
٠.٠.		869
	(1) Partial Automation in Steps	869
	(2) Total Automation.	871
	a. The Sample Station	872
		874
	c. The Gases	875
	d. Electrolyte Assay	876
	e. Enzyme Assays Without Protein Removal	877
	f. Continuous Flow System (Auto-Analyzer)	877
	g. Automated Chemical Analyzers	884
	h. Lipid Analysis	887
	i. The Computer,	888
		888
	(3) Special Instruments for Automation	889
	•	889
	b. The Multiple Cuvette Rotor	897
	c. The X-ray Spectrometer	897
	d. Gas Chromatography	900
	c. Automated Osmotic Pressure	912
	G. Chelate Compounds	913
		917
	. Factors for Correction to Normal Surface Area	5
	(4.1.1.1	
	Caladaran, Commenter of the comment	076
	. Phosphate Grarance	17.

# PHYSICAL PROPERTIES OF BLOOD AND URINE

### DENSITY

The density of a liquid is its weight per unit volume, usually grams per cubic centimeter in clinical chemistry. Since liquids usually change their volume with a change in temperature, it is necessary to specify the temperature when recording the density.

For practical purposes the density of a liquid relative to water (the specific gravity) is used. Since the density of water at 4°C is 0.999973, there will be little differences at that temperature, for our purposes, whether we report the specific gravity or density. At 25°C the density of water is 0.99707. Thus a significant difference (three parts per thousand) would be observed at that temperature. However the liquid being measured has also expanded from 4° to 25° and some of this difference will be compensated for.

# Specific Gravity with the Micropycnometer.

Figure 182 illustrates a method for taking the specific gravity of small amounts of fluid (e.g., urine) when accuracy is required. The pycnometer is, in effect, an over flow pipet (page 51) and can be made to any dimension depending upon the balance available.

The little pyenometer (3) is weighed. It is filled with water and weighed again. The difference gives the weight of water. It is now emptied and allowed to dry by aspirating air through it, after it has been rinsed with methyl alcohol. The urine is now drawn up and the pyenometer is weighed again. This weight minus the weight of the pyenometer is the weight of the urine.

specific gravity = weight of urine weight of water

Once the weight of the pyenometer empty, and full of water, has been measured, the procedure consists of filling the pyenometer with urine, weighing, emptying, filling with the next sample of urine, weighing again, etc. If a single pan balance or a suitable torsion